ASIAN JOURNAL OF PHARMACEUTICAL AND CLINICAL RESEARCH

NNOVARE ACADEMIC SCIENCES Knowledge to Innovation

Vol 13, Issue 4, 2020

Online - 2455-3891 Print - 0974-2441 Research Article

SHELF-LIFE ASSESSMENT OF *DANTASHODHANA* PASTE (A POLYHERBAL TOOTHPASTE): A PRELIMINARY STUDY

DHARA MAKWANA^{1*}, GALIB R², PARTH PRAKASHBHAI DAVE³, MANJUSHA RAJAGOPALA⁴, PRADEEP KUMAR PRAJAPATI²

¹Department of Shalakya Tantra, Murlidhar Ayurveda College, Rajkot, Gujarat, India. ²Department of Rasashastra and Bhaishajya Kalpana, All India Institute of Ayurveda, New Delhi, India. ³Department of Ayurveda, RRAP Central Ayurveda Research Institute for Cancer, Mumbai, India. ⁴Department of Shalakyatantra, All India Institute of Ayurveda, New Delhi, India. Email: dharapatelddd@gmail.com

Received: 05 August 2019, Revised and Accepted: 07 February 2020

ABSTRACT

Objective: Shelf life is the period during which the potency (*Virya*) of a drug remains unaffected due to environmental factors or from microbial contamination. Considering the growing popularity of Ayurveda products, it becomes important to maintain the quality of all such products. Shelf life is one of the essential components under quality and needs to be evaluated for all products. *Dantashodhana* paste (DP) is a polyherbal toothpaste containing *Vyosha* (*Zingiber officinale* Roxb., *Piper nigrum* Linn., and *Piper longum* Linn.), *Trijata* (*Cinnamomum zeylanicum* Blume., *Elettaria cardamomum* Maton., *Cinnamomum* tamala (Buch.-Ham.) T.Nees and Eberm.), *Tejovati* (*Zanthoxylum armatum* DC.), *Saindhava* (rock salt), and other excipients.

Methods: DP was prepared with the following standard guidelines. The samples were subjected to accelerated stability study by maintaining temperature and humidity $40\pm2^{\circ}$ C and $75\pm5\%$, respectively. Relevant analytical parameters were analyzed at an interval of 0, 1, 3, and 6 months to check the degradation levels in the formulation.

Results: DP was found to be free from microbial contamination. Heavy metals were within the prescribed limits for toothpaste complying the official standards. There were insignificant changes in physicochemical profiles at different intervals. On extrapolation of the observations, the shelf life of DP was found to be 12.16 years.

Conclusion: Shelf life of DP is found to be much longer than the standards specified in the D&C act. This prolonged shelf life may be contributed to care taken during drug preparation, storage, and properties of herbal drugs used in the formulation.

Keywords: Ayurveda, Dantashodhana paste, Polyherbal toothpaste, Saviryata avadhi, Shelf life.

© 2020 The Authors. Published by Innovare Academic Sciences Pvt Ltd. This is an open access article under the CC BY license (http://creativecommons.org/licenses/by/4. 0/) DOI: http://dx.doi.org/10.22159/ajpcr.2020.v13i4.35243

INTRODUCTION

One of the some misinterpretations among the common public about Ayurveda medicines is that Ayurveda medicines last lifetime and they have no expiry date; this is not always true. Ayurveda medicines also lose potency gradually with time. There are many categories of formulations, namely, *Vati*, *Gutika*, *Asava-Arista*, *Lepa*, and *Avaleha* which have a specific shelf-life period mentioned in Gazettes. The Gazette released in 2016 is the latest one for the shelf life of ASU medicines [1].

Although shelf-life periods are mentioned in classical textbooks, it needs to be evaluated with currently available techniques and parameters, and this becomes more important when formulation or dosage form is not mentioned in classics. For example, the shelf life of *Shirishadi Avaleha* was found same as mentioned in classics [2], while shelf-life period of *Shirisha Ashwagandhadi Avaleha*, which is an *Anubhuta* Yoga was found to be 8 years and 6 months that are much higher than the *Avaleha* [3].

Dantashodhana Choorna described in Sushruta Samhita contains seven herbal drugs and rack salt, the formulation is to be used as Pratisarana (gentle rubbing over the teeth and gums) [4]. For increased patient compliance and acceptance, this formulation was converted into Dantashodhana paste (DP) [5]. In the present study, an attempt has been made to evaluate its shelf life with the help of modern analytical techniques.

METHODS

All drugs were procured from the local market, Jamnagar, and authenticated in the Pharmacognosy Laboratory, Institute for Post Graduate Teaching and Research in Ayurveda, Jamnagar, and an article on pharmacognostical analysis was published [6]. Composition formulation is stated in Tables 1 and 2.

Preparation of formulation

As a specific method of preparation is not mentioned for the paste, the herbal part of DP was collected in *Yavakuta* (coarse powder) form except for *Saindhava* (rock salt) (Table 1); *Kwatha* (decoction) was prepared to add 16 times of water and reduced it to one-fourth. The contents were filtered through dry and clean cotton cloth. The filtrate was again subjected to heat to prepare *Ghana* (concentrated aqueous herbal extract). This *Ghana* and base materials for toothpaste were mixed in a proportion of 40:60, respectively (Table 2). Mixture was triturated properly in edge runner for 1 day until the formation of a homogenous paste. This paste was filled in non-rigid collapsible tube containers of 20 g each and containers were sealed carefully from both the sides (Fig. 1).

Sample quantity and packing for shelf-life evaluation

Samples in 25 tubes, each contains 20 g of DP.

Storage conditions

Temperature: 40±2°C and relative humidity: 75±5%.

Parameters

Basic analytical parameters, including fineness [7], pH [8], foaming index [9], spreadability [10], and heavy metals [11], were evaluated at intervals as specified earlier. Test for microbial contamination was done initially and at the end of 6 months of storage [12]. Chromatographic profile (high-performance thin-layer chromatography [HPTLC]) was evaluated out under 254, 366, and 540 nm initially and after 6 months of storage.

Frequency of withdrawal

The products were withdrawn from the container and analyzed initially, and at a gap of 1, 3, and 6 months.

RESULTS

No changes in organoleptic characters were noted in the drug at different levels of storage (Table 3). Physicochemical characteristics of DP at initial, 1, 3, and 6 months interval are presented in Table 4. Microbial growth was found below the prescribed limits in DP initially and after 6 months (Table 5). Heavy metals, including arsenic, lead,

Table 1: Drugs composition of Dantashodhana Ghana [4]

S. No.	Name	Botanical/English name	Proportion
1.	Vyosha		1 part
	Shunthi	Zingiber officinale Rosc.	
	Maricha	Piper nigrum Linn.	
	Pippali	Piper longum Linn.	
2.	Trivarga		1 part
	Twaka	Cinnamomum zeylanica Bl.	
	Ela	Elettaria cardamomum Maton.	
	Tamala	Cinnamomum tamala Nees.	
3.	Tejovati	Zanthoxylum armatum DC.	1 part
4.	Saindhava	Rock salt	1 part

Table 2: Ingredients of DP

No.	Name	Percentage
1.	Dantashodhana Ghana	27
2.	Dantashodhana Kwatha	18
3.	Saindhava	7.20
4.	Glycerin	12.60
5.	Sorbitol	12.60
6.	CMC	1.26
7.	SLS	3.24
8.	Calcium carbonate	18
9.	Methylparaben	0.02
10.	Propylparaben	0.02
11.	Saccharine	0.06
12.	Peppermint oil	0.5

SLS: Sodium lauryl sulfate, CMC: Critical micelle concentration,

DP: Dantashodhana paste

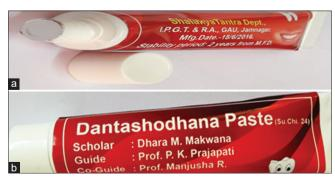


Fig. 1: (a and b) Packing of *Dantashodhana* paste in a non-rigid collapsible tube container

and mercury, were found in the amount of 1.245 ppm, 2.658 ppm, and 0.657 ppm, respectively, that are within the prescribed limits (Table 6). HPTLC showed three spots at 254 nm, one spot at 366 nm, and six spots at 540 nm. Rf values recorded were the same for both samples (0 and 6 months) (Table 7 and Figs. 2 and 3). Based on the physicochemical values, intercept and slope were calculated followed by expected time for 10% degradation for individual parameters (Tables 8 and 9) (Graphs 1-3). On extrapolation of these values, the shelf life of DP was found to be 12.16 years (Table 10).

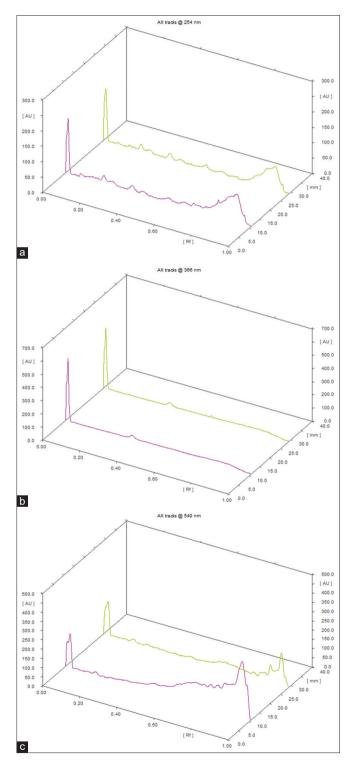


Fig. 2: Peak display in high-performance thin-layer chromatography, (a) peak display 254 nm, (b) peak display 366 nm, (c) peak display 540 nm

Table 3: Organoleptic parameters DP

S. No.	Parameters	Initial (October 1, 2016)	1st month (November 1, 2016)	3 rd month (January 1, 2017)	6 th month (April 1, 2017)
1.	Color	Blackish-gray	Blackish-gray	Blackish-gray	Blackish-gray
2.	Odor	Characteristic	Characteristic	Characteristic	Characteristic
3.	Consistency	Thick paste	Thick paste	Thick paste	Thick paste

DP: Dantashodhana paste

Table 4: Physicochemical parameters of DP

S. No.	Parameters	Initial (October 1, 2016)	1st month (November 1, 2016)	3 rd month (January 1, 2017)	6 th month (April 1, 2017)
1.	Fineness	Good	Good	Good	Good
2.	рН	6.87	7.03	7.08	7.10
3.	Spreadability	1.2 cm/10 g weight	1.25 cm/10 g weight	1.10 cm/10 g weight	1.2 cm/10 g weight
4.	Foaming index	175	178	175	175
5.	Gritty particles	Not present	Not present	Not present	Not present

DP: Dantashodhana paste

Table 5: Microbial load in DP

S. No.	Test	Initial (October 1, 2016)	6 th month (April 1, 2017)
1.	Total plate count	<10 cfu/g	<34 cfu/g
2.	Total yeast and mold count	Absent	Absent
3.	Escherichia coli	Absent	Absent
4.	Salmonella	Absent	Absent
5.	Staphylococcus aureus	Absent	Absent
6.	Pseudomonas aeruginosa	Absent	Absent
7.	Candida albicans	Absent	Absent

DP: Dantashodhana paste

Table 6: Heavy metal test (by AAS test)

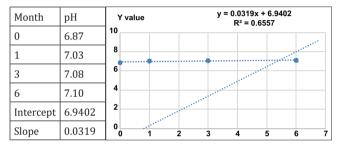
Sr. no.	Test	Result (ppm)	Permissible limit as per API [14] (ppm)	BIS standards
1.	Arsenic	1.245	3	2
2.	Lead	2.658	10	20
3.	Mercury	0.657	1	Not mentioned
4.	Cadmium	0.197	0.3	Not mentioned

ppm: Parts per million, AAS: Atomic absorption spectroscopy, API: Active pharmaceutical ingredients, BIS: Bureau of Indian Standards

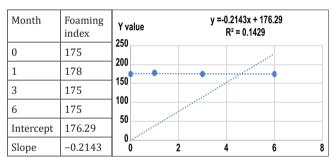
DISCUSSION

The present study is a preliminary attempt toward evaluating shelf life of DP. No changes in organoleptic characters were found at different levels of storage. DP was found to be blackish-gray with characteristic odor and thick consistency. Color of the formulation can be contributed to the use of *Ghana* and *Kwatha* in the formulation. Insignificant differences were observed in basic physicochemical profiles in the drugs at different stages of analysis.

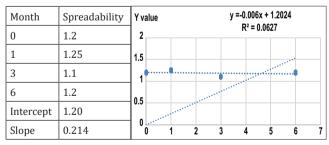
Microbial count and heavy metals were within the prescribed limits as per BIS and API, indicating safety and quality of the product [13,14]. Stability study of the same drug with respect to baseline microbial count has already been published which concluded that DP does not show any microbial contamination with the change in climatic conditions [15]. Prevention of the contamination may be attributed to antimicrobial properties of formulation contents.



Graph 1: Slope of pH of Dantashodhana paste



Graph 2: Slope of F of Dantashodhana paste



Graph 3: Slope of spreadability of Dantashodhana paste

The changes in all these parameters (such as pH, spreadability, foaming ability, fineness, stability studies, and test for Hg, Pb, and As) were analyzed to evaluate the shelf life of the formulation that is found to be 12.16 years, indicating longer shelf life of the compound.

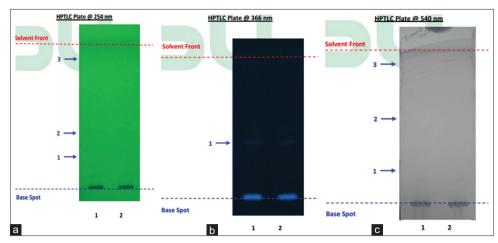


Fig. 3: High-performance thin-layer chromatography (HPTLC) study of *Dantashodhana* paste. (a) Comparative HPTLC plate at 254 nm, (b) comparative HPTLC plate at 366 nm, (c) comparative HPTLC plate at 540 nm

Table 7: HPTLC of DP

Drug	Spot no.	Rf at 254 nm		Rf at 366 nm		Rf at 540 nm	
		Track-2 (0 month)	Track-2 (6 months)	Track-2 (0 month)	Track-2 (6 months)	Track-2 (0 month)	Track-2 (6 months)
	1. 2. 3.	0.21 0.39 0.89	0.21 0.39 0.89	0.39	0.39	0.21 0.55 0.90	0.21 0.55 0.90

DP: Dantashodhana paste, HPTLC: High-performance thin-layer chromatography

Table 8: Intercept and slope of DP

S. No.	Parameters	Intercept	Slope
1.	pH (1% w/v)	6.94	0.032
2.	Spreadability	1.20	0.006
3	Foaming index	176.29	0.214

DP: Dantashodhana paste

Table 9: Approximate period for 10% degradation in DP

Parameters	Initial	10% degradation	Approximate months required for 10% degradation
pH (1% w/v)	6.87	6.183	23.66
Spreadability	1.2	1.08	20
Foam index	175	157.5	87.80
Mean month			43.22

DP: Dantashodhana paste

Table 10: Extrapolation of shelf life in DP

Drug	Months	Multiplication factor	Shelf life	
			Months	Years
DP	43.22	3.33	145.92	12.16

DP: Dantashodhana paste

CONCLUSION

The shelf life of DP was found to be 12.16 years. This higher stability is may be due to the use of *Ghana* preparation of herbal drugs. The present study is a preliminary study and further investigations are essential to ascertain actual cause behind the longer shelf life.

AUTHORS' CONTRIBUTIONS

Dhara Makwana carried out the test and collected all data. R Galib outlined the test and worked out all technical details, analytical and numerical calculations. Dhara Makwana and Parth Dave contributed to the preparation of the study drug (DP) and wrote the manuscript in consultation with R Galib. PK Prajapati and Manjusha Rajgopala were in charge of overall direction and planning.

ACKNOWLEDGMENT

The author would like to thank the Institute of Postgraduate Teaching and Research in Ayurveda, Jamnagar, Gujarat, for providing all required facilities and financial support to conduct the study. The author also acknowledges Vasu Research Centre, Vadodara, Gujarat, for technical support. The author would like to thank Dr. Pankaj Goriya who helped in the preparation and packaging of the formulation.

CONFLICTS OF INTEREST

The authors do not have any conflicts of interest.

FINANCIAL SUPPORT

Nil.

REFERENCES

- The Gazette of India. Extraordinary, Part-II. Section-3. New Delhi: The Gazette of India; 2009.
- Kaur H, Ruknuddin G, Prajapati PK. Shelf life evaluation of shirishavaleha: A preliminary study. BLDE Univ J Health Sci 2016;1:120-4.
- 3. Parth PD, Vaghela DB, Galib R, Hasmukh JR. Shelf life assessment of shirisha ashwagandhadi avaleha-a preliminary assessment. J Med Pharm Allied Sci 2016;5:302-13.
- Trikamji VY, Acharya NR. Sushruta Samhita with Dalhan Tika. Varanasi: Chaukhamha Surbharati Prakashan; 2008. p. 338.

- Makwana D, Vaghela DB, Patel KS. A comparative study of dantashodhana chroorna and dantashodhana paste after scaling in preventing the recurrence of dantasharkara (calculus). Int J Ayurvedic Med 2017:8:80-91.
- Makwana DM, Prajapati PK, Manjusha R, Harisha CR, Shukla VJ. Pharmacognostical and pharmaceutical analysis of dantashodhana choorna. Int J Ayurvedic Pharm Chem 2017;6:19-26.
- Bureau of Indian Standards, Government of India. Anonymous. Annexure B. In: Anonymous. Indian Standard Toothpaste-specification. 3rd ed. New Delhi: Bureau of Indian Standards, Government of India; 2001. p. 5.
- Bureau of Indian Standards, Government of India. Anonymous. Annexure C. In: Anonymous. Indian Standard Toothpaste-specification. 3rded. New Delhi: Bureau of Indian Standards, Government of India; 2001. p. 6.
- Bureau of Indian Standards, Government of India. Anonymous. Annexure F. In: Anonymous. Indian Standard Toothpaste-specification. 3rd ed. New Delhi: Bureau of Indian Standards, Government of India; 2001. p. 8.
- 10. Roshan T, Deshmukh P, Gunde M. Formulation and evaluation of

- herbal toothpaste: Compared with marketed preparation. Int J Pharm Drug Anal 2017;5:406-10.
- Bureau of Indian Standards, Government of India. Anonymous. Annexure D. In: Anonymous. Indian Standard Toothpaste-specification. 3rd ed. New Delhi: Bureau of Indian Standards, Government of India; 2001. p. 7.
- 12. Ministry of Health and Family Welfare, Government of India. Anonymous. Appendix-2 (2.4). In: Anonymous. The Ayurvedic Pharmacopoeia of India, Part II. 1st ed., Vol. 1. New Delhi: Ministry of Health and Family Welfare, Government of India; 2007. p. 163.
- Bureau of Indian Standards Government of India. Anonymous. Indian Standard Toothpaste-specification. 3rd ed. New Delhi: Bureau of Indian Standards Government of India; 2001.
- 14. Ministry of Health and Family Welfare, Government of India. Anonymous. Appendix-2 (2.3.3). In: Anonymous. The Ayurvedic Pharmacopoeia of India, Part II. 1st ed., Vol. 1. New Delhi: Ministry of Health and Family Welfare, Government of India; 2007. p. 153.
- Dhara M, Meera C, Vaghela DB, Patel KS. Stability study of dantashodhana paste with respect to baseline microbial profile. Int J Ayurvedic Med 2017;3:376-83.