

ISSN- 0975-1491

Vol 11, Issue 3, 2019

Original Article

SCREENING OF THE ANTIOXIDANT ACTIVITY OF CRUDE EXTRACTS IN 86 ALGAE SPECIES FROM EL JADIDA COAST (MOROCCO)

FATIMA CHIBI¹, HALIMA RCHID¹, WAFA ARSALANE¹, RACHID NMILA^{1*}

¹Biotechnology and Valorization of Plant Resources: Algae and Plants, Department of Biology, Faculty of Sciences, Chouaib Doukkali University, El Jadida, Morocco Email: rachid_nmila@yahoo.fr

Received: 21 Jul 2018 Revised and Accepted: 22 Jan 2019

ABSTRACT

Objective: This work aimed to screen the antioxidant activity of marine macroalgae from the Moroccan Atlantic coast (region of El Jadida).

Methods: Evaluation of the antioxidant activity of different collected species, lyophilized and extracted with a solvent mixture chloroform/methanol (2/1; v/v) was conducted according to two techniques, first by thin layer chromatography (tlc) then by spectrophotometry, using a free radical 2,2-diphenyl-1-picrylhydrazyl (dpph). The sampling on a distance of 110 km allowed to harvest 86 algal species (16 brown algae, 47 red algae, 14 green algae and 9 algae being identified).

Results: The analysis by thin layer chromatography reveals an antioxidant activity in nearly half of harvested algal species (52.32 %). This activity varies depending on the concentration of the extract and in function of incubation time in the presence of dpph. The monitoring of the kinetics of degradation of dpph by spectrophotometer in the presence of extracts which were active by tlc allowed to confirm the results and select the most active algal species based on the percentage of remaining dpph in the medium after 120 min of reaction: *Fucus spiralis* (17.02 %), *Cyctoseira ericoides* (12.16 %) (Phaeophyceae), and *Gracilaria multipartita* (36%), *Halopitys incurvus* (5%) (Rhodophyceae).

Conclusion: The results show that the methodology adopted in this work is reliable and can be used for rapid screening of antioxidant property in plants and the species: *Fucus spiralis, Cyctoseira ericoides, Gracilaria multipartita,* and *Halopitys incurvus* can be a promising source of natural compounds endowed with high antioxidant potential.

Keywords: Marine algae, Morocco, Extracts, Antioxidant activity, Dpph

© 2019 The Authors. Published by Innovare Academic Sciences Pvt Ltd. This is an open access article under the CC BY license (http://creativecommons.org/licenses/by/4.0/) D0I: http://dx.doi.org/10.22159/ijpps.2019v11i3.28666

INTRODUCTION

Since ancient times, marine algae have been used as food for livestock, fertilizers in agriculture, or as a source of medical agents. They are also widely used in traditional Chinese medicine to their pharmacological activities [1]. The algae are considered as a source of bioactive compounds. They are able to produce a large variety of secondary metabolites characterized by a large spectrum of biological activities and that can act at different levels [2, 3]. In addition to their use as a food source, especially in Asian countries [4], many algal compounds were studied for their variable activities as well as in health and environment fields [5]. The marine algae are considered an important source of bioactive substances such as antiviral [6], antioxidant [7], antitumoral [8, 9], antibacterial [10], anti-inflammatory, anticoagulant and antibiotic agents [11].

The intensive research has been conducted on the antioxidant activity due to the increasing demand for most food and pharmaceutical industries to develop bioactive natural compounds against aging and against cancer [7, 12-22]. These works led to the isolation of antioxidant molecules of very different natures: tocopherols [23], phenolic compounds [24], carotenoids and sterols [18] and sulfated polysaccharides [25, 26].

The Moroccan coast presents an undeniable richness in terms of diversity and quantity of macroalgae. Many of these algae are studied to assess different biological properties like antimalarial [27], antibacterial [28], antimicrobial [28], antiviral [30], antiinflammatory [31], and antifungal activities [32]. However, the realized researches on the antioxidant activity of macroalgae from the Moroccan Atlantic coast remain to our knowledge generally modest [33, 34].

This study is done in the framework of the valorization of the Moroccan marine natural resources; it aims at the screening of

antioxidant activity in the marine algae from the coast of El Jadida city. It is part of a project that aimed at the isolation and characterization of bioactive products from marine algae potentially usable in therapeutic and cosmetic fields.

MATERIALS AND METHODS

Algal materials and extraction

The algae inhabiting the Atlantic coast on a distance of 110 km, from Sidi Bounaim village (33 $^{\circ}$ 22'37.2 "N 8 $^{\circ}$ 14'56.7" W) to the city of Oualidia (32 $^{\circ}$ 46'16.9 "N 9 $^{\circ}$ 00'01.9" W) (fig. 1) were collected at low tide during several field outings (April 2013).

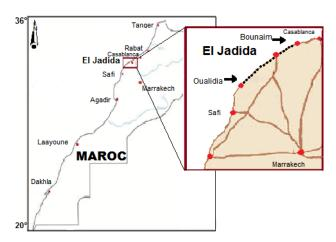


Fig. 1: Localization of collection sites

The algae were harvested manually, cleaned at first on site by sea water. In the laboratory, the algae were sorted and rinsed with running water and then with distilled water. After taxonomic identification, the specimens (table 1) were photographed and the voucher specimens were deposited in the laboratory of Biotechnology and Valorization of Plant Resources: Algae and Plants, Faculty of Sciences El Jadida, Morocco. The sorted samples were frozen at-80 °C and freeze-dried using a lyophilizer (Free Zone Plus 2.5 liters).

Table 1: List of collected algae on the moroccan	atlantic coast from s	sidi bounaim to	oualidia city

Dreve alger (Phereshycer) Direct Direct Direct Bytracris bigschart State State State State State	Species of seaweed	Family	Order	Collection localities
Ibjeroratio bifurcatio Samgassaccae Fucales Still Bound (33:99:33:16K, 93:09:45W) Columeratio stratuodi Scronking plottice Scronking plott		Failing	order	conection locanties
Clobatephis vertrai/bass Clabatephis sumans Spratsphonease Exclamates Mutuy Abdelta (13 * 117.81 * 157.82.47*0) Contraction myriophyloide Sarpassaceae Fucales Sold Buardi (23 * 197.33 * 167.8, * 23.94 * 45W) Contraction myriophyloide Sarpassaceae Fucales Sold Buardi (23 * 197.33 * 167.8, * 23.94 * 45W) Dictypateris mombrancean Dictypateae Dictypates Sold Buardi (23 * 197.33 * 167.8, * 23.94 * 45W) Dictypateris apporta Dictypateae Dictypates Sold Buardi (23 * 197.33 * 167.8, * 23.94 * 45W) Parca sprata Supportation of the contraction of the		Sargassasaa	Fucaloc	Sidi Dourid (22 °00' 22 °16'N 0 °20' 0 °4E'M)
Colonicius sinuosa Systepsionaceae Financia (3: 19:-33: 10: N, 8:30:-8: 45:W) Quistosi myrophylloides Sargassaccae Fucales Sidi Bouaid (3: 19:-33: 10: N, 8:30:-8: 45:W) Quistosi myrophylloides Sargassaccae Fucales Sidi Bouaid (3: 19:-33: 10: N, 8:30:-8: 45:W) Debyopheris spinutation Dictyotace Dictyotace Sidi Bouaid (3: 19:-33: 10: N, 8:30:-8: 45:W) Dictyota Cherona Dictyotace Sidi Bouaid (3: 19:-33: 10: N, 8:30:-8: 45:W) Halapteris scaparia Stypocallaceae Sidi Bouaid (3: 19:-33: 10: N, 8:30:-8: 45:W) Jardine pomora der Dictyotace Dictyotace Sidi Bouaid (3: 19:-33: 10: N, 8:30:-8: 45:W) Sargassan mutcum Sargassaceae Fucales Sidi Bouaid (3: 19:-33: 10: N, 8:30:-8: 45:W) Sargassan mutcum Sargassaceae Fucales Sidi Bouaid (3: 19:-33: 10: N, 8:30:-8: 45:W) Romenaisoniales Sidi Bouaid (3: 19:-33: 10: N, 8:30:-8: 45:W) Sidi Bouaid (3: 19:-33: 10: N, 8:30:-8: 45:W) Romenaisoniales Sidi Bouaid (3: 19:-33: 10: N, 8:30:-8: 45:W) Sidi Bouaid (3: 19:-33: 10: N, 8:30:-8: 45:W) Romenaisoniales Sidi Bouaid (3: 19:-33: 10: N, 8:30:-8: 45:W) Sidi Bouaid (3: 19:-33: 10: N, 8:30:-8: 45:W)				
Gyntostier anyriophylladiesSargassaceaeFucalesSold Bouxid (33 '09-33 '16'N, 8'30-8'45'W)Gyntostier arginDictyotatesSold Bouxid (33 '09-33 '16'N, 8'30-8'45'W)DictyotatesDictyotatesSold Bouxid (32 '09-33 '16'N, 8'30-8'45'W)DictyotatesDictyotatesSold Bouxid (12 '09-33 '16'N, 8'30-8'45'W)DictyotatesDictyotatesSold Bouxid (12 '09-33 '16'N, 8'30-8'45'W)HolpotatesSold Bouxid (12 '09-33 '16'N, 8'30-8'45'W)HolpotatesSold Bouxid (12 '09-33 '16'N, 8'30-8'45'W)HolpotatesSold Bouxid (12 '09-33 '16'N, 8'30-8'45'W)Sacconhae polychildesSold Bouxid (13 '09-33 '16'N, 8'30-8'45'W)Facta paronicaDictyotaceaThotpertalesSacconhae polychildeSold Bouxid (13 '09-33 '16'N, 8'30-8'45'W)Sacconhae polychildeSargassaceaeFucalesSactanta polychildeSargassaceaeFucalesSactanta polychildeCarminaceaeCarmilalesMateriaCarmilaceaeCarmilalesSactanta polychildeCarmilaceaeCarmilalesAgaragaptis armataCarmilaceaeCarmilalesGalithamino et attutaraCarmilaceaeCarmilalesGalithamino et attutaraCarmilaceaeCarmilalesGalithamino et attutaraCarmilaceaeCarmilalesGalithamino et attutaraCarmilaceaeCarmilalesGalithamino et attutaraCarmilaceaeCarmilalesGalithamino et attutaraCarmilaceaeCarmilalesGalithamino attutaraCarmilaceaeCarmilalesGalith				
Getseler ericoldes Stargassaceae Fucales Stall Bourain (32 199-33 710, 8 320-3 745 W) Dictypteris mombraneae Dictyptaceae Dictyptales Stall Bourain (33 2223 72 N 8 7456 77W) Dictypteris mombraneae Dictyptales Stall Bourain (33 2223 72 N 8 7456 77W) Dictypteris mombraneae Dictyptales Stall Bourain (33 2223 72 N 8 7456 77W) Dictypteris mombraneae Dictyptales Stall Bourain (33 2223 72 N 8 7456 77W) Holdpatris surgers Staposcillales Stall Bourain (33 79 233 716N, 8 330 - 8 45W) Padina provincia Dictyptales Stall Bourain (33 79 -33 716N, 8 330 - 8 45W) Sargassam vuigare Sargassace Fucales Stall Bourain (33 79 -33 716N, 8 330 - 8 45W) Sargassam vuigare Sargassace Fucales Stall Bourain (33 79 - 33 716N, 8 330 - 8 45W) Sargassam vuigare Bourain Bourain Bourain Bourain Bourain Bourain Bourain (33 79 - 33 716N, 8 330 - 8 45W) Stargassace Calithammion sp Calithammion Cammalsoniaceae Caramiales Stall Bourain (33 79 - 33 716N, 8 330 - 8 45W) Cardiacanhis sutduts Calithammiane Cammalsoniaceae Caramiales Stall Bourain (33 79 - 33 716N, 8 330 - 8 45W) Cardiamanin Sp <				
Öptersperis Sargassaceae Fucales Solid Bounain (33 2237.27 N 8 14 56.77V) Dictypeter's sp Dictypeter's sp Dictypeter's sp Dictypeter's sp Dictypeter's sp Dictypeter's sp Dictypeter's sp Dictypeter's sp Dictypeter's sp Dictypeter's sp Dictypeter's sp Dictypeter's sp Ministration Stationa S				
Dictyopteris manbrancea Dictyotacea Dictyotacea Dictyotacea Dictyotacea Dictyota dichoroma Dictyotacea Dictyotacea Bid Bouzid (33 '09' 33' '16'N, 8''30' 8' 4'S'')' Pacas sprain Dictyotacea Dictyotacea Bid Bouzid (33 '09' 33' '16'N, 8''30' 8' 4'S'')' Pacas sprain Dictyotacea Dictyotacea Bid Bouzid (33 '09' 33' '16'N, 8''30' 8' 4'S'')' Pading paronata Dictyotacea Dictyotacea Bid Bouzid (33 '09' 33' '16'N, 8''30' 8' 4'S'')' Pading paronata Dictyotacea Dictyotacea Bid Bouzid (33 '09' 33' '16'N, 8''30' 8' 4'S'W) Sargassaceas Puelas Sid Bouzid (33 '09' 33' '16'N, 8''30' 8' 4'S'W) Sargassaceas Puelas Sid Bouzid (33 '09' 33' '16'N, 8''30' 8' 4'S'W) Sargassaceas Puelas Sid Bouzid (33 '09' 33' '16'N, 8''30' 8' 4'S'W) Colliborationa Callibannaniaceae Caramiales Margang '18''N, 8''30' 8' 4'S'W) Colliborationa Callibannaniaceae Caramiales Margang '18''N, 8''30' 8''S'W) Colliborationa price Caramiales Margang '18''N, 8''30' 8''S'W) Collibannonia price Caramiales Sid Bouzid (33 '09' 3''16''N, 8''30' 8''S'W) Collibannonia price Caramiales Sid Bouzid (33 '09' 3''16''N, 8''30' 8''S'W) Corronin pri Caramiales Sid Bouzid (33 '09' 3'				
Dicipyingeris sp Dictyotacese Dictyotales Stil Bounain (33*02*37*18 9*145.57*W) Dictyotal choran Dictyotalecese Stal Bouzi (33*09*33*16N, 8*30*04*5V) Places spiralis Fuccese Stal Bouzi (33*09*33*16N, 8*30*04*5V) Laminaria digitata Laminariacea Stal Bouzi (33*09*33*16N, 8*30*16*5V) Scorahiza poischifas Buninariacea Laminariacea Stal Bouzi (33*09*33*16N, 8*30*16*5V) Scorahiza poischifas Stal Bouzi (33*09*33*16N, 8*30*16*5V) Stal Bouzi (33*09*33*16N, 8*30*84*5V) Stargassam undiam Sargassacea Fucales Stil Bouzi (33*09*33*16N, 8*30*84*5V) Rod digac (Rhodophycec) Agaargaopsis armata Carimianceae Caramiales Stil Bouzi (3*0*0*33*16N, 8*30*84*5V) Califichamino sp Califichaminaceae Caramiales Mazagan (3*140*3, 7N 8*15*7W) Califichamina sp Caraminia pois Caramiaceae Caramiales Stil Bouzi (3*0*9*3*16N, 8*30*84*5W) Caramiales Mazagan (3*140*3, 7N 8*15*5*W) Caraminia pois Caramiales Stil Bouzi (3*0*0*3*16N, 8*30*84*5W) Caramiales Stil Bouzi (3*0*9*3*16N, 8*30*84*5W) Caramina pois Caramiales Stil Bouzi (3*0*0*3*16N				
Dicigoia dichioma Dicigoia dichioma Dicigoia dichioma Dicigoiales Still Bouzid (33 '09'-33 '16'N, 8'30'-8'45'W) Holpsteris scoparia Sprocarulaceae Spaceariales Still Bouzid (33 '09'-33 '16'N, 8'30'-8'45'W) Bacconhia opticationa Dicytotaceae Dicytotacea Still Bouzid (33 '09'-33 '16'N, 8'30'-8'45'W) Bacconhia opticationa Dicytotaceae Dicytotacea Still Bouzid (33 '09'-33 '16'N, 8'30'-8'45'W) Bacconhia opticationa Dicytotaceae Dicytotaceae Still Bouzid (33 '09'-33 '16'N, 8'30'-8'45'W) Sacconhia opticationa Pontennisonitaceae Fucales Still Bouzid (33 '09'-33 '16'N, 8'30'-8'45'W) Borretia secundifora Caramiaceae Caramiaceae Still Bouzid (33 '09'-33 '16'N, 8'30'-8'45'W) Calithammin setticam Calithammiaceae Caramiales Still Bouzid (33 '09'-33 '16'N, 8'30'-8'45'W) Caramia setulatus Calithammiaceae Caramiales Still Bouzid (33 '09'-33 '16'N, 8'30'-8'45'W) Caramia setulatus Calithammiaceae Caramiales Still Bouzid (33 '09'-33 '16'N, 8'30'-8'45'W) Caramia setulatus Caramiaceae Caramiales Still Bouzid (33 '09'-33 '16'N, 8'30'-8'45'W) Caramia setula			5	
Procise spiralis Fuccieea Fuccieea Still Bouzid (33: 09: 33: 16'N, 8: 30: 8: 45'W) Holopteris Scopring Stypocaluceae Laminariales Still Bouzid (33: 09: 33: 16'N, 8: 30: 8: 45'W) Laminaria digitatia Laminariales Still Bouzid (33: 09: 33: 16'N, 8: 30: 8: 45'W) Saccorriza polyschiftes Phylariaceae Thiopteriolales Still Bouzid (33: 09: 33: 16'N, 8: 30: 8: 45'W) Saccorriza polyschiftes Phylariaceae Thiopteriolales Still Bouzid (33: 09: 33: 16'N, 8: 30: 8: 45'W) Sargassam valuer Sargassam valuer Sargassam valuer Sargassam valuer Sargassam valuer Bornetia secundiflora Caramiaceae Caramiales Still Bouzid (3: 09: 3: 16'N, 8: 30: 8: 45'W) Calilthamniaceae Caramiacea Caramiales Still Bouzid (3: 09: 3: 16'N, 8: 30: 8: 45'W) Cardiacmista stolatas Calaltacamiaceae Caramiales Still Bouzid (3: 09: 3: 16'N, 8: 30: 8: 45'W) Cardiacmista stolatas Caramiaceae Caramiales Still Bouzid (3: 09: 3: 16'N, 8: 30: 8: 45'W) Cardiacmista stolatas Caramiaceae Caramiales Still Bouzid (3: 09: 3: 16'N, 8: 30: 8: 45'W) Conolatia dosyphylita Caramiaceae <t< td=""><td></td><td></td><td></td><td></td></t<>				
Halaptèris scaparia Synocalaiceae Spacelariales Sulf Bounini (33 2273 78 91455.7%) Laminariales Sulf Bouni (33 154.237 N8 91455.7%) Padina pavonica Dictyotaceae Dictyotacea Borzani (33 154.237 N8 9145.7%) Sidf Bouni (33 154.237 N8 9145.7%) Sargussam outcum Sargussace Sidf Bouni (33 154.237 N8 9145.7%) Sargussam outcum Sargussace Sidf Bouni (33 109.33161, 830.845 W) Borzangopsis cranuto Sargussace Bonnemaisoniales Sidf Bouni (33 109.33161, 830.845 W) Borretion scumdifora Carminales Bonnemaisoniales Sidf Bouni (33 109.33161, 830.845 W) Callithamninaceae Cerminales Mazagan (33 180.83161, 830.845 W) Callithamninaceae Cerminales Sidf Bouni (33 109.33161, 830.845 W) Callithamninaceae Cerminales Sidf Bouni (33 109.33161, 830.845 W) Caraminales Caramiales Sidf Bouni (33 109.33161, 830.845 W) Caramiales Sidf Bouni (33 109.33161, 830.845 W) Caramiales Caramiales Sidf Bouni (33 109.33161, 830.845 W) Caramiales	5		5	
Laminaria diginataLaminarialesSid Daoui (33 197.43 10, 8 30.74 45W)Podina povoricaDictyotaceaeTilopterialesSidi Bouzid (33 09.43 116, 8 30.74 45W)Surgessum muticumSargessaceFucalesSidi Bouzid (33 09.43 116, 8 30.74 45W)Red digae (Biodophyceae)BornemaisoniaceaeBornemaisoniaceaeSidi Bouzid (33 09.43 116, 8 230.74 45W)Aparopapis armutaBornemaisoniaceaeBornemaisonialesSidi Bouzid (33 09.33 116, 8 230.74 45W)Aparopapis armutaBornemaisoniaceaeCeramialesSidi Bouzid (33 09.33 116, 8 230.74 45W)CalibhanmiaceaeCalibhanmiaceaeCeramialesSidi Bouzid (33 09.33 116, 8 230.74 45W)CalibhanmiaceaeCeramialesSidi Bouzid (33 09.33 116, 8 230.74 45W)CalibhanmiaceaeCeramialesSidi Bouzid (33 09.33 116, 8 230.74 45W)CalibhanmiaceaeCeramialesSidi Bouzid (33 09.33 116, 8 230.44 45W)Caramiang J1CeramiaceaeCeramialesCaramiang J2CeramiaceaeCeramialesCorallinaceaeCeramialesSidi Bouzid (33 09.33 116, 8 230.44 45W)Chondria coerulscensRhodomelaceaeCeramialesCorallinaceaCorallinaceaeSidi Bouzid (33 09.33 116, 8 230.44 45W)Chondria coerulscensBonnematisoniaceaBonnematisoniaceaCorallinaceaCeramialesSidi Bouzid (33 09.33 116, 8 230.44 45W)Chondria coerulscensCorallinaceaeGeramialesCorallinaceaeGeramiasoniaceaBonnematisoniaceaCorallinaceaeGeramiasoniaceaBonnematisoniaceaCora				
Padim provinicaDictyotaceaeDictyotaceaeSidi Bouzid (33 '09'-33 '16'A, 8' 30-4' 45'W)Sorcorbia polyschidesSidi Bouzid (33 '09'-33 '16'A, 8' 30-4' 45'W)Sorgussum unticumSargussaceaeFucalesSidi Bouzid (33 '09'-33 '16'A, 8' 30-4' 45'W)Rod ajgac (Bhodophycae)Agarcagobis armataBonnemaisoniaceaeCaramialesSidi Bouzid (33 '09'-33 '16'A, 8' 30-4' 45'W)Bornetia secundiforaCaramiaceaeCaramialesMagan (33 '18'93 S'16' 2:15'S'W)CalithammicoreaCaramialesMagan (33 '18'93 S'16' 2:15'S'W)CalithammicoreaCaramialesMagan (33 '18'93 S'16' 2:15'S'W)CalithammicoreaCaramialesMagan (33 '18'93 S'16' 2:15'S'W)Caramian pholigrumCaramiaceaeCaramialesSidi Bouzid (33 '09'-33 '16'A, 8' 30-4' 4'S'W)Coramion sp1CaramiaceaeCaramialesSidi Bouzid (33 '09'-33 '16'A, 8' 30-4' 4'S'W)Condria corrulescensRhodomelaceaeCaramialesSidi Bouzid (33 '09'-33 '16'A, 8' 30-4' 4'S'W)Condria cosphylulaBonomenaisoniaceaeCoramialesJuf (3' 09'-33 '16'A, 8' 30-4' 4'S'W)Condria cosphylulaGalidiaceaeGelidialesSidi Bouzid (3' 09'-33 '16'A, 8' 30-4' 4'S'W)Condria cosphylulaGelidiaceaeGelidialesSidi Bouzid (3' 09'-33 '16'A, 8' 30-4' 4'S'W)Condia dosphylulaGelidiaceaeGelidialesSidi Bouzid (3' 09'-33 '16'A, 8' 30-4' 4'S'W)Condia cosphaleGelidiaceaeGelidialesSidi Bouzid (3' 09'-33 '16'A, 8' 30-4' 4'S'W)Gelidian cosphaleGelidiaceaeGelidialesSidi Bouzid (3' 09'-33 '1	1 1	51		
Soccotiza polyschides Phyllariaceae Tiotperidales Sidi Bouzid (33 '09-33 '16'A, 8' 30-4' 94'SW) Sorgassum muticum Sargassaceae Fucales Sidi Bouzid (33 '09-33 '16'A, 8' 30-4' 94'SW) Magaragapsis armata Bonnemaisoniaceae Caramiales Sidi Bouzid (33 '09-33 '16'A, 8' 30-4' 94'SW) Magaragapsis armata Bonnemaisoniaceae Caramiales Sidi Bouzid (33 '09-33 '16'A, 8' 30-4' 94'SW) Collithammion tetricum Callithamniaceae Ceramiales Sidi Bouzid (33 '09-33 '16'A, 8' 30-4' 94'SW) Callithamniaceae Caramiales Sidi Bouzid (33 '09-33 '16'A, 8' 30-4' 94'SW) Callithamniaceae Caramiane are Caramiales Sidi Bouzid (33 '09'33 '16'A, 8' 30-4' 94'SW) Caramiane are Caramiane are Caramiales Sidi Bouzid (33 '09'33 '16'A, 8' 30-4' 94'SW) Caramiane are Caramiane are Caramiales Sidi Bouzid (33 '09'33 '16'A, 8' 30-4' 94'SW) Condinia caragipult Chondria darsphylin Rhodomelaceae Caramianes Sidi Bouzid (33 '09'33 '16'A, 8' 30-4' 94'SW) Callidamia are Gelidaleace Gelidaleace Sidi Bouzid (33 '09'33 '16'A, 8' 30-4' 94'SW) Gelidamia are Gelidaleace Gelidaleac				
Sorgassum mitteum Sargassaceae Fucales Sidi Bouzid (33*09-33*16K, 8*30-2*45W) Red algae (Rhodophycene) Aparagapsis armata Bonnemaisoniaceae Caramiaceae Caramiaceae Sidi Bouzid (33*09-33*16K, 8*30-2*45W) Bornetia secundiflora Caramiaceae Caramiales Sidi Bouzid (33*09-33*16K, 8*30-2*45W) Callithamnion sp Callithamniaceae Caramiales Mazagan (33*18035W 8*21555W) Callithamniaceae Caramiales Mazagan (33*18035W 8*21555W) Callithamiaceae Cantarchaveae Caramiacea Caramiacea Caramiaceae Sidi Bouzid (33*09*33*16K, 8*30-8*45W) Candarchavean Caramiacea Caramiacea Caramiacea Sidi Bouzid (33*09*33*16K, 8*30-8*45W) Chondria coarylescens Rhodomelaceae Caramiacea Caramiacea Sidi Bouzid (33*09*33*16K, 8*30-8*45W) Conditin asphyplin Gelidiaceae Gelidiales Sidi Bouzid (33*09*33*16K, 8*30-8*45W) Conditin cosphyplin Gelidiaceae Gelidiales Sidi Bouzid (33*09*33*16K, 8*30-8*45W) Conditin aspinacean Caramiacea Caramiacea Caramiacea Gelididinaceae Gelidialeae				
Sargassum vulgare Red dige (Rbodophyceae) Sargassaceae Fucales Sidi Bouzid (33 °0°-33 °16′N, 8°30°-8 °45′W) Maparagopsis armata Bornetti ascundifora Bonnemaisoniales Sidi Bouzid (33 °0°-33 °16′N, 8°30°-8 °45′W) Callithammino tetricum Callithamniaceae Caramiales Sidi Bouzid (33 °0°-33 °16′N, 8°30°-8 °45′W) Callithamnica Caramiales Sidi Bouzid (33 °0°-33 °16′N, 8°30°-8 °45′W) Callithamnica Caramiales Sidi Bouzid (33 °0°-33 °16′N, 8°30°-8 °45′W) Caramian fibelligerum Caramiaceae Ceramiales Sidi Bouzid (33 °0°-33 °16′N, 8°30°-8 °45′W) Ceramian fibelligerum Ceramiaceae Ceramiales Sidi Bouzid (33 °0°-33 °16′N, 8°30°-8 °45′W) Condina corrulescens Rhodomelaceae Ceramiales Mazagan (33 °10°-33 °16′N, 8°30°-8 °45′W) Condina corrule Gelidiane tutifolum Gelidianeas Sidi Bouzid (33 °0°-33 °16′N, 8°30°-8 °45′W) Gelidium tutifolum Gelidiaceae Gelidiales Sidi Bouzid (33 °0°-33 °16′N, 8°30°-8 °45′W) Gelidium tutifolum Gelidiaceae Gelidiales Sidi Bouzid (33 °0°-33 °16′N, 8°30°-8 °45′W) Gelidium tutifolum Gelidiaceae Gelidiales Sidi Bouzid (33 °0°-33 °16′N, 8°30°-8 °45′		5		
Reddigue (Riodophycene)ControlBornetta secundifloroCeramiaceaeCeramialesSidi Bouzid (33 °0°: 33 °16'N, 8 °30': 6*45'W)Collithamnion tetricumCallithamniaceaeCeramialesSidi Bouzid (33 °0°: 33 °16'N, 8 °30': 6*45'W)Collithamnion spCallithamniaceaeCeramialesSidi Bouzid (33 °0°: 33 °16'N, 8 °30': 6*45'W)Collithamnion spCallithamniaceaeCeramialesSidi Bouzid (33 °0°: 33 °16'N, 8 °30': 6*45'W)Coramium fibelilgerumCeramiaceaeCeramialesSidi Bouzid (33 °0°: 33 °16'N, 8 °30': 6*45'W)Condra coerulscensRhodomelaceaeCeramialesSidi Bouzid (33 °0°: 33 °16'N, 8 °30': 6*45'W)Condra coerulscensRhodomelaceaeCeramialesMazagan (33 °10': 33 °16'N, 8 °30': 6*45'W)Condra dosphyliaRhodomelaceaeCeramialesSidi Bouzid (33 °0°: 33 °16'N, 8 °30': 6*45'W)Corallina spCorallinaceaeCorallinaceaeSidi Bouzid (33 °0°: 33 °16'N, 8 °30': 6*45'W)Corallina spGelidiaceaeCeramialesSidi Bouzid (33 °0°: 33 °16'N, 8 °30': 6*45'W)Celidiam intributimGelidiaceaeGelidiaceaeGelidiaceaeGelidiam intributimGelidiaceaeGelidialesSidi Bouzid (33 °0°: 33 °16'N, 8 °30': 6*45'W)Gelidiam spGelidiaceaeGelidialesSidi Bouzid (33 °0°: 33 °16'N, 8 °30': 6*45'W)Gelidiam spGelidiaceaeGelidialesSidi Bouzid (33 °0°: 33 °16'N, 8 °30': 6*45'W)Gelidiam spGelidiaceaeGelidialesSidi Bouzid (33 °0°: 33 °16'N, 8 °30': 6*45'W)Gelidiam spGelidiaceaeGelidiales </td <td>8</td> <td></td> <td></td> <td></td>	8			
Aspartägopsis armääBonnemaisonialesSidi Bouzid (33 '09'-33' 16'N, 8''30'-8' 45'W)Collithomnion tetricumCallithamniaceaeCaramialesMazagan (33' 10'', 8''''''''''''''''''''''''''''''''''		Sargassaceae	Fucales	Sidi Bouzid (33 °09'-33 °16'N, 8 °30'-8 °45'W)
Börnetiz secundifloraCeramiaceaeCeramialesSidi Bouzid (33 '09'-33'-16'N, 8''-30'-6' 45'W)Collithomnion spCallithanniaceaeCeramialesMazaga (33' 190'-35''-16'N, 8''-30'-6' 45'W)Collithomnion spCallithanniaceaeCeramialesSidi Bouzid (33' 09'-33''-16'N, 8''-30'-6' 45'W)Ceramium fibelitjerumCeramiaceaeCeramialesSidi Bouzid (33' 09'-33''-16'N, 8''-30'-6' 45'W)Ceramium sp1CeramiaceaeCeramialesSidi Bouzid (33' 09'-33''-16'N, 8''-30'-6' 45'W)Condric deerulescensRhodomelaceaeCeramialesMazaga (33''10'-33''-16'N, 8''-30'-6' 45'W)Condrin dasphyliaRhodomelaceaeCeramialesSidi Bouzid (33''09'-33''-16'N, 8''-30'-6' 45'W)Corallina sqCorallinaceaeCorallinaceaeSidi Bouzid (33''09'-33''-16'N, 8''-30'-6' 45'W)CollidariaGelidaceaeCelidatesSidi Bouzid (33''09'-33'-16'N, 8''-30'-6' 45'W)CelidariaGelidaceaeGelidatesSidi Bouzid (33''09'-33'-16'N, 8''-30'-6' 45'W)GelidariaGelidateaceGelidatesSidi Bouzid (33''09'-33'-16'N, 8''-30'-6' 45'W)GelidariaGelidateaceGelidateaceSidi Bouzid (33''09'-33'-16'N, 8''-30'-6' 45'W)Gelid		D	D · · · 1	
Collithaminion ferricumCallithaminiceaeCeramialesMazagan (33*18*03.5*N 8*215.9*W)Collitaconthus sutulatusCaulacanthaceaeCeramialesStid Bouzi (33*09*33*16*N 8*30*-8*45*W)Ceronium sp1CeramiaceaeCeramialesStid Bouzi (33*09*33*16*N 8*30*-8*45*W)Ceronium sp2CeramiaceaeCeramialesStid Bouzi (33*09*33*16*N 8*30*-8*45*W)Chondria cerulescensRhodomelaceaeCeramialesStid Bouzi (33*09*33*16*N 8*30*-8*45*W)Chondria desyphylinChondria casyphylinCorallinaceaeCeramialesStid Bouzi (33*09*33*16*N 8*30*-8*45*W)Condria desyphylinCorallinaceaeCorallinalesStid Bouzi (33*09*33*16*N 8*30*-8*45*W)Corallina spCorallinaceaeCeramialesStid Bouzi (33*09*33*16*N 8*30*-8*45*W)Geldium crinalGeldiaceaeGelidialesStid Bouzi (33*09*33*16*N 8*30*-8*45*W)Geldium puchelumGelidiaceaeGelidialesStid Bouzi (33*09*-33*16*N 8*30*-8*45*W)Geldium sp1GelidiaceaeGelidialesStid Bouzi (33*09*-33*16*N 8*30*-8*45*W)Gelidium sp1GelidiaceaeGelidialesStid Bouzi (33*09*-33*16*N 8*30*-8*45*W)Gelidium sp2GelidiaceaeGelidialesStid Bouzi (33*09*-33*16*N 8*30*-8*45*W)Gelidium sp3GelidiaceaeGelidialesStid Bouzi (33*09*-33*16*N 8*30*-8*45*W)Gelidium sp4GelidiaceaeGelidialesStid Bouzi (33*09*-33*16*N 8*30*-8*45*W)Gelidium sp4GelidiaceaeGelidialesStid Bouzi (33*09*-33*16*N 8*30*-8*45*W)Gelidium sp5GelidiaceaeGelidialesSti				
Collithaminon spCallithaminaceaeCeramialesOualidia (2 * 46'1.6.**********************************				
Coulacanthas usinalazus Caulacanthaceae Gelidiales Stil Bouzid (32 °0°-32 °16′N, 8° 30°-6°45′W) Ceraminin sp1 Ceramiaceae Ceramiales Stil Bouzid (33 °0°-32 °16′N, 8° 30°-8°45′W) Ceramiareae Ceramiales Stil Bouzid (33 °0°-32 °16′N, 8° 30°-8°45′W) Chondria cosrubecens Rhodomelaceae Ceramiales Mazagan (33 °14°3 66′N 8° 202 °20′W) Chondria dosphylla Rhodomelaceae Ceramiales Stil Bouzid (33 °0°-33 °16′N, 8° 30°-8° 45′W) Corallina sp Corallinaceae Corallinales Stil Bouzid (33 °0°-33 °16′N, 8° 30°-8° 45′W) Gelidium crind Gelidiaceae Gelidiales Stil Bouzid (33 °0°-33 °16′N, 8° 30°-8° 45′W) Gelidium puchelum Gelidiaceae Gelidiales Stil Bouzid (33 °0°-33 °16′N, 8° 30°-8° 45′W) Gelidium spinulosun Gelidiaceae Gelidiales Stil Bouzid (33 °0°-33 °16′N, 8° 30°-8° 45′W) Gelidium sp1 Gelidiaceae Gelidiales Stil Bouzid (33 °0°-33 °16′N, 8° 30°-8° 45′W) Gelidium sp2 Gelidialeaea Gelidiales Stil Bouzid (33 °0°-33 °16′N, 8° 30°-8° 45′W) Gelidium sp1 Gelidialeaea Gelidiales Stil Bouzid (33 °0°-33 °16′N, 8° 30°-8° 45′W)				
Ceramium fibelligerumCeramiaceaeCeramialesHarass (33 '14'39.6'' & F28'Z7.0''W)Ceramium sp2CeramiaceaeCeramialesSidi Bouzid (33 '09'33 '16'', 8'30-8'45'W)Chondria corelescensRhodomelaceaeCeramialesSidi Bouzid (33 '09'33 '16'', 8'30-8'45'W)Chondria corelescensRhodomelaceaeCeramialesSidi Bouzid (33 '09'33 '16'', 8'30-8'45'W)Corallina spCorallinaceaeCorallinalesSidi Bouzid (33 '09'33 '16'', 8'30-8'45'W)Gelidium sp1CorallinaceaeGelidialesSidi Bouzid (33 '09'33 '16'', 8'30-8'45'W)Gelidium latifoliumGelidiaceaeGelidialesSidi Bouzid (33 '09'33 '16'', 8'30-8'45'W)Gelidium latifoliumGelidiaceaeGelidialesSidi Bouzid (33 '09'33 '16'', 8'30-8'45'W)Gelidium sequipedaleGelidiaceaeGelidialesSidi Bouzid (33 '09'33 '16'', 8'30-8'45'W)Gelidium sp1GelidiaceaeGelidialesSidi Bouzid (33 '09'33 '16'', 8'30-8'45'W)Gelidium sp1GelidiaceaeGelidialesSidi Bouzid (33 '09'33 '16'', 8'30-8'45'W)Gelidium sp3GelidiaceaeGelidialesSidi Bouzid (33 '09'33 '16'', 8'30-8'45'W)Gigortina calcularisGigartinaceaeGigartinalesSidi Bouzid (33 '09'33 '16'', 8'30-8'45'W)Gigortina calcularisGigartinaceaeGigartinalesSidi Bouzid (33 '09'33 '16'', 8'30-8'45'W)Gigortina calcularisGigartinaceaeGracilarialesSidi Bouzid (33 '09'33 '16'', 8'30-8'45'W)Gigortina calcularisGigartinaceaeGracilarialesSidi Bouzid (33 '09'33 '16'', 8'30-8'45'W)Gracilari				Oualidia (32 °46'16.9"N 9 °00'01.9"W)
Ceramium'sp1CeramiaceaeCeramialesStid Bouzid (33 '09'-33 '16'N, 8'30'-8'45'W)Condria corrulescensRhodomelaceaeCeramialesMazagan (33 '10'03.5'' N8 '30'-8'45'W)Chondria dosphphlaRhodomelaceaeCeramialesMazagan (33 '10'03.5'' N8 '30'-8'45'W)Condlina spCorallinaceaeCorallinaceaeCorallinaceaeCorallina spCorallinaceaeCorallinaceaeStid Bouzid (33 '09'-33 '16'N, 8'30'-8'45'W)Gelidium crinalGelidiaceaeGelidialesStid Bouzid (33 '09'-33 '16'N, 8'30'-8'45'W)Gelidium fifolumGelidiaceaeGelidialesStid Bouzid (33 '09'-33 '16'N, 8'30'-8'45'W)Gelidium pulchelumGelidiaceaeGelidialesStid Bouzid (33 '09'-33 '16'N, 8'30'-8'45'W)Gelidium spinulosumGelidiaceaeGelidialesStid Bouzid (33 '09'-33 '16'N, 8'30'-8'45'W)Gelidium spinulosumGelidiaceaeGelidialesStid Bouzid (33 '09'-33 '16'N, 8'30'-8'45'W)Gelidium sp2GelidiaceaeGelidialesStid Bouzid (33 '09'-33 '16'N, 8'30'-8'45'W)Gelidium sp3GigartinaceaeGigartinalesStid Bouzid (33 '09'-33 '16'N, 8'30'-8'45'W)Guartina cericorarisGracilariaceaeGigartinalesStid Bouzid (33 '09'-33 '16'N, 8'30'-8'45'W)Gracilaria cericorarisGracilariaceaeGigartinalesStid Bouzid (33 '09'-33 '16'N, 8'30'-8'45'W)Gracilaria cericorarisGracilariaceaeGigartinalesStid Bouzid (33 '09'-33 '16'N, 8'30'-8'45'W)Gracilaria cericorarisGracilariaceaeGracilarialesStid Bouzid (33 '09'-33 '16'N, 8'30'-8'45'W)Grac				
CeramiaceaeCeramialesStil Bouzid (33 '09'-33 '16'N, 8''30'-8'45'W)Chondria dasynphilaRhodomelaceaeCeramialesIord' (30'0'-33 '16'N, 8''30'-8'45'W)Corallina spCorallinaceaeCorallinalesStid Bouzid (33 '09'-33 '16'N, 8''30'-8'45'W)Falkenbergia rufolanosaBonnemaisoniaceaeBonnemaisonialesStid Bouzid (33 '09'-33 '16'N, 8''30'-8'45'W)Gelidium rufoliumGelidiaceaeGelidialesStid Bouzid (33 '09'-33 '16'N, 8''30'-8'45'W)Gelidium publehumGelidiaceaeGelidialesStid Bouzid (33 '09'-33 '16'N, 8''30'-8'45'W)Gelidium publehumGelidiaceaeGelidialesStid Bouzid (33 '09'-33 '16'N, 8''30'-8'45'W)Gelidium spilGelidiaceaeGelidialesStid Bouzid (33 '09'-33 '16'N, 8''30'-8'45'W)Gigartina ceaeGigartinalesStid Bouzid (33 '09'-33 '16'N, 8''30'-8''45'W)Gigartina ceaiGracilariaceaeGracilarialesStid Bouzid (33 '09'-33 '16'N, 8''30'-8''45'W)Gigartina ceaiGracilariaceaeGracilarialesStid Bouzid (33 '09'-33 '16'N, 8''30'-8''45'W)Gigartina ceaiGracilariaceaeGracilarialesStid Bouzid (33 '09'-33 '16'N, 8''30'-8''45'W)Gracilaria conferoidesGracilariaceaeGracilarialesStid Bouzid (33 '09'-33 '16'N, 8''30'-8''45'W)Gracila		Ceramiaceae		
Chondria coerulescensRhodomelaceaeCeramialesMazgan (33 °16'03.5'N 6 °21'5.9'W)Conditina syCorallinaceaeCorallinalesSidi Bouzid (33 °09'33 °16'N, 8 °30'-8 °45'W)Palkenbergia rufolanosaBonnemaisoniaceaeBonnemaisonialesSidi Bouzid (33 °09'-33 °16'N, 8 °30'-8 °45'W)Gelidium cirinalGelidiaceaeGelidialesSidi Bouzid (33 °09'-33 °16'N, 8 °30'-8 °45'W)Gelidium latifoliumGelidiaceaeGelidialesSidi Bouzid (33 °09'-33 °16'N, 8 °30'-8 °45'W)Gelidium sequipedaleGelidiaceaeGelidialesSidi Bouzid (33 °09'-33 °16'N, 8 °30'-8 °45'W)Gelidium spiloulosumGelidiaceaeGelidialesSidi Bouzid (33 °09'-33 °16'N, 8 °30'-8 °45'W)Gelidium sp 2GelidiaceaeGelidialesSidi Bouzid (33 °09'-33 °16'N, 8 °30'-8 °45'W)Gelidium sp 3GelidiaceaeGelidialesSidi Bouzid (33 °09'-33 °16'N, 8 °30'-8 °45'W)GigartinaceaeGigartinaceaeGigartinaceaeGigartinalesGigartinaceaeGigartinalesSidi Abed (33 °09'-33 °16'N, 8 °30'-8 °45'W)Gracilaria corlarizeGigartinaceaeGigartinalesGigartinaceaeGigartinalesSidi Abed (33 °09'-33 °16'N, 8 °30'-8 °45'W)Gracilaria confertaGracilariaceaeGracilarialesGracilaria confertaGracilariaceaeGracilarialesGracilariaceaeGracilarialesSidi Bouzid (33 °09'-33 °16'N, 8 °30'-8 °45'W)Gracilaria pGracilariaceaeGracilarialesGracilaria pGracilariaceaeGracilarialesGracilaria confertaGracilariaceae <td< td=""><td>Ceramium sp1</td><td>Ceramiaceae</td><td>Ceramiales</td><td>Sidi Bouzid (33 °09'-33 °16'N, 8 °30'-8 °45'W)</td></td<>	Ceramium sp1	Ceramiaceae	Ceramiales	Sidi Bouzid (33 °09'-33 °16'N, 8 °30'-8 °45'W)
Chondria dasynbyllaRhodomelaceaeCeramialesJorf (3 208 32.0°N 8 33:16.9°M)Corallina spCorallina spSiti Bouzid (3 20°9.3 2*16/N, 8 30:-8 45′M)Falkenbergia rufolanasaBonnemaisoniaceaeBonnemaisonialesGelidium rufoliumGelidiaceaeGelidialesGelidium lutifoliumGelidiaceaeGelidialesGelidium sequipedaleGelidiaceaeGelidialesGelidium sequipedaleGelidiaceaeGelidialesGelidium sequipedaleGelidiaceaeGelidialesGelidium sequipedaleGelidiaceaeGelidialesGelidium sp1GelidiaceaeGelidialesGelidium sp1GelidiaceaeGelidialesGigartina cicularisGigartinaceaeGelidialesGigartina cicularisGigartinaceaeGigartinalesGigartina cicularisGigartinaceaeGigartinalesGigartina cicularisGracilariaceaeGracilarialesGracilariaceaeGracilarialesSidi Bouzid (3 2°0-3 3*16'N, 8°30-8°45'W)Gracilaria confervatigGracilariaceaeGracilarialesGracilariaceaeGracilarialesSidi Bouzid (3 2°0-3 3*16'N, 8°30-8°45'W)Gracilaria confervatigGracilariaceaeGracilarialesGracilaria confervatigGracilariaceaeGracilarialesGracilaria confervatigGracilariaceaeGracilarialesGracilaria confervatigGracilariaceaeGracilarialesGracilaria confervatigGracilariaceaeGracilarialesGracilaria confervatigGracilariaceaeGracilaria confervat	Ceramium sp2	Ceramiaceae	Ceramiales	Sidi Bouzid (33 °09'-33 °16'N, 8 °30'-8 °45'W)
CorallinaceCorallinaceaeCorallinalesSidi Bouzid (33 '09'-33':16'N, 8'30'-8'45'W)Falkenbergin rufplanasaGelidiaceaeGelidialesSidi Bouzid (33 '09'-33':16'N, 8'30'-8'45'W)Gelidui tufpliumGelidiaceaeGelidialesSidi Bouzid (33 '09'-33':16'N, 8'30'-8'45'W)Gelidui multpliumGelidiaceaeGelidialesSidi Bouzid (33 '09'-33':16'N, 8'30'-8'45'W)Gelidui multpliumGelidiaceaeGelidialesSidi Bouzid (33 '09'-33':16'N, 8'30'-8'45'W)Gelidui myGelidiaceaeGelidialesSidi Bouzid (33 '09'-33':16'N, 8'30'-8'45'W)Gelidui my 1GelidiaceaeGelidialesSidi Bouzid (33 '09'-33':16'N, 8'30'-8'45'W)Gelidium sp 2GelidiaceaeGelidialesSidi Bouzid (33 '09'-33':16'N, 8'30'-8'45'W)Gelidium sp 3GelidiaceaeGelidialesSidi Abed (33 '09'-33':16'N, 8'30'-8'45'W)Gigurtina cacularisGigartinaceaeGigartinalesSidi Abed (33 '09'-33':16'N, 8'30'-8'45'W)Gracilaria carvicornisGracilariaceaeGracilarialesSidi Abed (33 '09'-33':16'N, 8'30'-8'45'W)Gracilaria carvicornisGracilariaceaeGracilarialesHait'N, 8'30'-8'45'W)Gracilaria canfertaGracilariaceaeGracilarialesSidi Abed (33 '09'-33':16'N, 8'30'-8'45'W)Gracilaria confertaGracilariaceaeGracilarialesSidi Abed (33 '09'-33':16'N, 8'30'-8'45'W)Gracilaria confertaGracilariaceaeGigartinalesSidi Bouzid (33 '09'-33':16'N, 8'30'-8'45'W)Gracilaria confertaGracilariaceaeGigartinalesSidi Bouzid (33 '09'-33':16'N, 8'30'-8'45'W) <td>Chondria coerulescens</td> <td>Rhodomelaceae</td> <td>Ceramiales</td> <td>Mazagan (33 °18'03.5"N 8 °21'55.9"W)</td>	Chondria coerulescens	Rhodomelaceae	Ceramiales	Mazagan (33 °18'03.5"N 8 °21'55.9"W)
Falkenbergia rufolanosaBonnemaisoniaceaeBonnemaisonialesSidi Bouzid (33 '90'-33 '16'N, 8''30'-8' 45'W)Gelidium crinalGelidiaceaeGelidialesSidi Bouzid (33 '90'-33 '16'N, 8''30'-8' 45'W)Gelidium pulchelumGelidiaceaeGelidialesSidi Bouzid (33 '90'-33 '16'N, 8''30'-8' 45'W)Gelidium squichelumGelidiaceaeGelidialesSidi Bouzid (33 '90'-33 '16'N, 8''30'-8' 45'W)Gelidium spinulosumGelidiaceaeGelidialesSidi Bouzid (33 '90'-33 '16'N, 8''30'-8' 45'W)Gelidium spiGelidiaceaeGelidialesSidi Bouzid (33 '90'-33 '16'N, 8''30'-8' 45'W)Gelidium sp 3GelidiaceaeGelidialesSidi Bouzid (33 '90'-33 '16'N, 8''30'-8' 45'W)Gelidium sp 3GelidiaceaeGelidialesSidi Bouzid (33 '90'-33 '16'N, 8''30'-8' 45'W)Gigartina cicularisGigartinaceaeGigartinalesSidi Abed (33 '03''16'N 8''4''18.1'W)Gigartina corclurairsGigartinaceaeGracilarialesSidi Abed (33 '03''16'N 8''4''18.1'W)Gracilaria confervoidesGracilariaceaeGracilarialesSidi Bouzid (33 '09'-33 '16'N, 8''30'-8'4'SW)Gracilaria confervoidesGracilariaceaeGracilarialesSidi Bouzid (33 '09'-33 '16'N, 8''30'-8'4'SW)Gracilaria confervoidesGracilariaceaeGracilarialesSidi Bouzid (33 '09'-33 '16'N, 8''30'-8'4'SW)Gracilaria spGracilariaceaeGracilarialesSidi Bouzid (33 '09'-33 '16'N, 8''30'-8'4'SW)Gracilaria spGracilariaceaeGracilarialesSidi Bouzid (33 '09'-33 '16'N, 8''30'-8'4'SW)Gracilaria spGracilariaceaeGigartinal	Chondria dasyphylla	Rhodomelaceae	Ceramiales	Jorf (33 °08'32.0"N 8 °36'51.9"W)
GelidiumGelidiaceaeGelidialesHarass (33 °1.4'39.6''N 8 °28'27.0''W)GelidiumGelidiaceaeGelidialesSidi Bouzid (33 °0.4''39.6''N 8 °28'4''W)GelidiumGelidiaceaeGelidialesSidi Bouzid (33 °0.5''A'')GelidiumGelidiaceaeGelidialesSidi Bouzid (33 °0.5''A'')GelidiumGelidiaceaeGelidialesSidi Bouzid (33 °0.5''A'')Gelidium sp 1GelidiaceaeGelidialesSidi Bouzid (33 °0.5''A'')GelidiaceaeGelidiaceaeGelidialesSidi Bouzid (33 °0.5''A'')GelidiareaGelidiaceaeGelidialesSidi Bouzid (33 °0.5''A'')Gigartina cicularisGigartinaceaeGigartinalesSidi Abed (33 °0.5''A'')Gracilaria confervoitesGracilariaceaeGracilarialesSidi Abed (33 °0.5''A'')Gracilaria confervoitesGracilariaceaeGracilarialesSidi Bouzid (33 °0.5''A'')Gracilaria confervoitesGracilariaceaeGracilarialesSidi Bouzid (33 °0.5''A'')Gracilaria confervoitesGracilariaceaeGracilarialesSidi Bouzid (33 °0.5''A'')Gracilaria pGracilariaceaeGracilarialesSidi Bouzid (33 °0.5''A'')Gracilaria pGracilariaceaeGracilarialesSidi Bouzid (33 °0.5''A'')Gracilaria pGracilariaceaeGracilarialesSidi Bouzid (33 °0.5''A'')Gracilaria pGracilariaceaeGracilarialesSidi Bouzid (33 °0.5''A'')Gracilaria confervoitesGracilariaceaeGracilarialesSidi Bouzid (33 °0.5''A'')Gracilaria pGracilariaceae </td <td>Corallina sp</td> <td>Corallinaceae</td> <td>Corallinales</td> <td>Sidi Bouzid (33 °09'-33 °16'N, 8 °30'-8 °45'W)</td>	Corallina sp	Corallinaceae	Corallinales	Sidi Bouzid (33 °09'-33 °16'N, 8 °30'-8 °45'W)
Gelidium crinalGelidiaceaeGelidialesHarass (33°14'396''N 8°28'270''W)Geliduum pulchelumGelidiaceaeGelidialesSid Bouzid (33°0''33°16'N, 8°30''8°45'W)Geliduim sequipedaleGelidiaceaeGelidialesSid Bouzid (33°0''33°16'N, 8°30''8°45'W)Geliduim sp1GelidiaceaeGelidialesSid Bouzid (33°0''33°16'N, 8°30''8°45'W)Geliduim sp2GelidiaceaeGelidialesSid Bouzid (33°0''33°16'N, 8°30''8°45'W)Geliduim sp2GelidiaceaeGelidialesSid Bouzid (33°0''33°16'N, 8°30''8°45'W)Geliduim sp3GelidiaceaeGelidialesSid Bouzid (33°0''33°16'N, 8°30''8°45'W)Gigartina cicularisGigartinaceaeGigartinalesSid Bouzid (33°0''33°16'N, 8°30''8°45'W)Gigartina cicularisGigartinaceaeGracilarialesSid Abed (33°0''13°16'N, 8°4''118''N)Gracilaria confervoidesGracilariaceaeGracilarialesSid Abed (33°0''116''N 8°4''118''N)Gracilaria confervoidesGracilariaceaeGracilarialesSid Bouzid (33°0''33°''16'N, 8°4''18''N)Gracilaria spGracilariaceaeGracilarialesSid Bouzid (33°0''33°''16'N, 8°4''18'''N)Gracilaria spGracilariaceaeGracilarialesSid Bouzid (33°0''33°''16'N, 8°''''''N)Gracilaria spGracilariaceaeGracilarialesSid Bouzid (33°0'''''''''''''''''''''''''''''''''''	Falkenbergia rufolanosa	Bonnemaisoniaceae	Bonnemaisoniales	Sidi Bouzid (33 °09'-33 °16'N, 8 °30'-8 °45'W)
GelidianeGelidiaceaeGelidialesSid Daoui (33 °07-42.3" N 8° 30°10.9"W)GelidianesGelidiaceaeGelidialesSid Bouzid (33 °07-33 °16 N, 8° 30°-8° 45°W)GelidianesGelidiaceaeGelidialesSid Bouzid (33 °07-33 °16 N, 8° 30°-8° 45°W)Gigartina accularisGigartinaceaeGigartinalesSid Abed (33 °07-16° N, 8° 30°-8° 45°W)Gigartina teediiGigartinaceaeGigartinalesSid Abed (33 °07-16° N, 8° 30°-8° 45°W)Gracilaria confervaiGracilariaceaeGracilarialesSid Abed (33 °07-16° N, 8° 30°-8° 45°W)Gracilaria confervaiGracilariaceaeGracilarialesSid Bouzid (33 °07-33 °16 N, 8° 30°-8° 45°W)Gracilaria confervaiGracilariaceaeGracilarialesSid Bouzid (33 °07-33 °16 N, 8° 30°-8° 45°W)Gracilaria confervaiGracilariaceaeGracilarialesSid Bouzid (33 °07-33 °16 N, 8° 30°-8° 45°W)Gracilaria confervaiGracilariaceaeGracilarialesSid Bouzid (33 °07-33 °16 N, 8° 30°-8° 45°W)Gracilaria confervaiGracilariaceaeGigartinalesSid Bouzid (33 °07-33 °16 N, 8° 30°-8° 45°W)Gracilaria confervaiGracilariaceaeGigartinalesSid Bouzid (33 °07-33 °16 N, 8° 30°-8° 45°W)Gracilaria confervaiPhylophoraceaeGigartinalesSid Bouzid (33 °07-33 °16 N, 8° 30°-8° 45°W)<	Gelidium crinal	Gelidiaceae	Gelidiales	Harass (33 °14'39.6"N 8 °28'27.0"W)
GelidianeGelidiaceaeGelidialesSid Daoui (33 °07-42.3" N 8° 30°10.9"W)GelidianesGelidiaceaeGelidialesSid Bouzid (33 °07-33 °16 N, 8° 30°-8° 45°W)GelidianesGelidiaceaeGelidialesSid Bouzid (33 °07-33 °16 N, 8° 30°-8° 45°W)Gigartina accularisGigartinaceaeGigartinalesSid Abed (33 °07-16° N, 8° 30°-8° 45°W)Gigartina teediiGigartinaceaeGigartinalesSid Abed (33 °07-16° N, 8° 30°-8° 45°W)Gracilaria confervaiGracilariaceaeGracilarialesSid Abed (33 °07-16° N, 8° 30°-8° 45°W)Gracilaria confervaiGracilariaceaeGracilarialesSid Bouzid (33 °07-33 °16 N, 8° 30°-8° 45°W)Gracilaria confervaiGracilariaceaeGracilarialesSid Bouzid (33 °07-33 °16 N, 8° 30°-8° 45°W)Gracilaria confervaiGracilariaceaeGracilarialesSid Bouzid (33 °07-33 °16 N, 8° 30°-8° 45°W)Gracilaria confervaiGracilariaceaeGracilarialesSid Bouzid (33 °07-33 °16 N, 8° 30°-8° 45°W)Gracilaria confervaiGracilariaceaeGigartinalesSid Bouzid (33 °07-33 °16 N, 8° 30°-8° 45°W)Gracilaria confervaiGracilariaceaeGigartinalesSid Bouzid (33 °07-33 °16 N, 8° 30°-8° 45°W)Gracilaria confervaiPhylophoraceaeGigartinalesSid Bouzid (33 °07-33 °16 N, 8° 30°-8° 45°W)<	Gelidium latifolium	Gelidiaceae	Gelidiales	Sidi Bouzid (33 °09'-33 °16'N, 8 °30'-8 °45'W)
Gelidium sequipedaleGelidiaceaeGelidialesSidi Bouzid (33 '09'-33''16'N, 8''30'-8''45'W)Gelidium spinulosumGelidiaceaeGelidialesSidi Bouzid (33 '09'-33''16'N, 8''30'-8''45'W)Gelidium sp1GelidiaceaeGelidialesSidi Bouzid (33 '09'-33''16'N, 8''30'-8''45'W)Gelidium sp2GelidiaceaeGelidialesSidi Bouzid (33 '09'-33''16'N, 8''30'-8''45'W)GelidiaresGigartina accularisGigartinaceaeGigartinalesSidi Bouzid (33''09'-33''16'N, 8''30'-8''45'W)Gigartina cervicornisGracilariaceaeGigartinalesSidi Bouzid (33''09'-33''16'N, 8''30'-8''45'W)Gracilaria cervicornisGracilariaceaeGracilarialesSidi Abed (33''03'11.6''N 8''4''18.1'W)Gracilaria confervoidesGracilariaceaeGracilarialesSidi Abed (33''03'11.6''N 8''4''18.1'W)Gracilaria confervoidesGracilariaceaeGracilarialesSidi Bouzid (33''09'-33''16'N, 8''30'-8''45'W)Gracilaria confervoidesGracilariaceaeGracilarialesSidi Bouzid (33''09'-33''16'N, 8''30'-8''45'W)Gracilaria spGracilariaceaeGracilarialesSidi Bouzid (33''09'-33''16'N, 8''30'-8''45'W)Gracilaria spGracilariaceaeGigartinalesSidi Bouzid (33''09'-33''16'N, 8''30'-8''45'W)Gymogongrus griffthsicePhyllophoraceaeGigartinalesSidi Bouzid (33''09'-33''16'N, 8''30'-8''45'W)Gymogongrus patensPhyllophoraceaeGigartinalesSidi Bouzid (33''09'-33''16'N, 8''30'-8''45'W)Halurus equiset/foliusWrangellaceaeCeramialesSidi Bouzid (33''09'-33''16'N, 8''30'-8''45'W)Halu	Geliduim pulchelum	Gelidiaceae	Gelidiales	
Gelidium spiGelidiaceaeGigartinaceaeGigartinalesSidi Bouzid (33 °09'-33 °16'N, 8 °30'-8 °45'W)Gigartina teediiGigartinaceaeGigartinalesSidi Bouzid (33 °09'-33 °16'N, 8 °30'-8 °45'W)Gracilaria cervicornisGracilariaceaeGracilarialesSidi Bouzid (33 °09'-33 °16'N, 8 °30'-8 °45'W)Gracilaria confervataGracilariaceaeGracilarialesSidi Bouzid (33 °09'-33 °16'N, 8 °30'-8 °45'W)Gracilaria confervataGracilariaceaeGracilarialesSidi Bouzid (33 °09'-33 °16'N, 8 °30'-8 °45'W)Gracilaria confervataGracilariaceaeGracilarialesSidi Bouzid (3 °09'-33 °16'N, 8 °30'-8 °45'W)Gracilaria pGracilariaceaeGracilarialesSidi Bouzid (3 °09'-33 °16'N, 8 °30'-8 °45'W)Gracilaria pGracilariaceaeGigartinalesSidi Bouzid (3 °09'-33 °16'N, 8 °30'-8 °45'W)Gracilaria pGracilariaceaeGigartinalesSidi Bouzid (3 °09'-33 °16'N, 8 °30'-8 °45'W)Gracilaria pHolpohoraceaeGigartinalesSidi Bouzid (3 °09'-33 °16'N, 8 °30'-8 °45'W)Gracilaria pPhyllophoraceaeGigartinalesSidi Bouzid (3 °09'-33 °16'N, 8 °30'-8 °45'W)Gymnogongrus portensPhyllophoraceaeGigartinalesSidi Bou	•	Gelidiaceae	Gelidiales	
Gelidium sp1GelidiaceaeGelidiaceaeGelidialesSidi Bouzid (33 °09'-33 °16'N, 8 °30'-8 °45'W)Gelidium sp2GelidiaceaeGelidialesSidi Bouzid (33 °09'-33 °16'N, 8 °30'-8 °45'W)Gigartina acticularisGigartinaceaeGigartinalesSidi Bouzid (33 °09'-33 °16'N, 8 °30'-8 °45'W)Gigartina teediiGigartinaceaeGigartinalesSidi Bouzid (33 °09'-33 °16'N, 8 °30'-8 °45'W)Gracilaria confertaGracilariaceaeGracilarialesSidi Abed (33 °03'11.6''N 8 °41'18.1''W)Gracilaria conferto confertaGracilariaceaeGracilarialesSidi Abed (33 °03'11.6''N 8 °41'18.1''W)Gracilaria confervoidesGracilariaceaeGracilarialesSidi Bouzid (33 °09'-33 °16'N, 8 °30'-8 °45'W)Gracilaria confervoidesGracilariaceaeGracilarialesSidi Bouzid (33 °09'-33 °16'N, 8 °30'-8 °45'W)Gracilaria pGracilariaceaeGracilarialesSidi Bouzid (33 °09'-33 °16'N, 8 °30'-8 °45'W)Gracilaria spGracilariaceaeGracilarialesSidi Bouzid (33 °09'-33 °16'N, 8 °30'-8 °45'W)Gratoloupia filcinaHalymeniaceaeHalymenialesHarbonia (33 °12'2''''''''''''''''''''''''''''''''''				
Gelidium sp 2GelidiaceaeGelidialesSidi Bouzid (33 '09'-33 '16'N, 8''30'-8' 45'W)Gelidium sp 3GelidiaceaeGelidialesSidi Daoui (33 '05'-42.3''N 8''30'-8' 45'W)Gigartina deciularisGigartinaceaeGigartinalesSidi Abed (33 '03'11.6''N 8''41'18.1'W)Gigartina teediiGigartinaceaeGigartinalesSidi Abed (33 '03'11.6''N 8''41'18.1'W)Gracilaria cervicornisGracilariaceaeGracilarialesSidi Abed (33 '03'11.6''N 8''41'18.1'W)Gracilaria confervoidesGracilariaceaeGracilarialesSidi Bouzid (33 '09'-33'16'N, 8''30'-8''45'W)Gracilaria confervoidesGracilariaceaeGracilarialesSidi Bouzid (33 '09'-33'16'N, 8''30'-8''45'W)Gracilaria spGracilariaceaeGracilarialesSidi Bouzid (33 '09'-33'16'N, 8''30'-8''45'W)Gracilaria spGracilariaceaeGigartinalesSidi Bouzid (33 '09'-33'16'N, 8''30'-8''45'W)Gymnogongrus griffithsiaePhyllophoraceaeGigartinalesSidi Bouzid (33 '09'-33'16'N, 8''30'-8''45'W)Gymnogongrus pristPhyllophoraceaeGigartinalesHerchan (32 '52'12.8''N 8''52'22.0'W)Halopitys incurvusRhodomelaceaeCeramialesSidi Bouzid (33 '09'-33'16'N, 8''30'-8''45'W)Halirus equisetifoliusWrangeliaceaeCeramialesSidi Bouzid (33 '09'-33'16'N, 8''30'-8''45'W)Halurus equisetifoliusRhodomelaceaeCeramialesSidi Bouzid (33 '09'-33'16'N, 8''30'-8''45'W)Jaranencia spRhodomelaceaeCeramialesSidi Bouzid (33 '09'-33'16'N, 8''30'-8''45'W)Jaurencia spRhodomelaceaeCeramiales <td< td=""><td>•</td><td></td><td></td><td></td></td<>	•			
Gelidium \$p.3GelidiaceaeGelidiaceaeGigartinaceaeGigartinalesSidi Abed (33 °03'11.6''N 8 °30'10.9''W)Gigartina cicularisGigartinaceaeGigartinalesSidi Abed (33 °09'13.16''N 8 °41'18.1''W)Gracilaria cervicornisGracilariaceaeGracilarialesSidi Abed (33 °03'11.6''N 8 °41'18.1''W)Gracilaria confertoGracilariaceaeGracilarialesHaras (33 °14''39.6''N 8 °42''70.W)Gracilaria confervoidesGracilariaceaeGracilarialesSidi Bouzid (33 °09'-33 °16'N, 8 °30'-8 °45'W)Gracilaria confervoidesGracilariaceaeGracilarialesSidi Bouzid (33 °09'-33 °16'N, 8 °30'-8 °45'W)Gracilaria pGracilariaceaeGracilarialesSidi Bouzid (33 °09'-33 °16'N, 8 °30'-8 °45'W)Gracilaria pGracilariaceaeGracilarialesSidi Bouzid (33 °09'-33 °16'N, 8 °30'-8 °45'W)Gymnogongrus prifitsiaePhyllophoraceaeGigartinalesHerchan (32 °52'12.8''N 8 °52'22.0''W)Gymnogongrus provegicusPhyllophoraceaeGigartinalesSidi Bouzid (33 °09'-33 °16'N, 8 °30'-8 °45'W)Halurus equisetifoliusWrangeliaceaeCeramialesSidi Bouzid (33 °09'-33 °16'N, 8 °30'-8 °45'W)Halurus equisetifoliusWrangeliaceaeGramialesSidi Bouzid (33 °09'-33 °16'N, 8 °30'-8 °45'W)Laurencia pinnatifidaRhodomelaceaeCeramialesSidi Bouzid (33 °09'-33 °16'N, 8 °30'-8 °45'W)Laurencia pinnatifidaRhodomelaceaeCeramialesSidi Bouzid (33 °09'-33 °16'N, 8 °30'-8 °45'W)Plocamiun cocineumPlocamiaceaePlocamialesSidi Bouzid (33 °09'-33 °16'N, 8 °30'-8 °45'W)<				
Gigartina GigartinaceaGigartinaceaGigartinalesSidi Bouzid (33 °03'11.6'N 8 *41'18.1'W)Gigartina Gigartina Gracilaria cervicornisGracilariaceaGigartinalesSidi Bouzid (33 °03'11.6'N 8 *41'18.1'W)Gracilaria Corcilaria conferviaGracilariaceaeGracilarialesSidi Abed (33 °03'11.6'N 8 *41'18.1'W)Gracilaria CorcilariaGracilariaceaeGracilarialesSidi Abed (33 °03'11.6'N 8 *41'18.1'W)Gracilaria CorcilariaGracilariaceaeGracilarialesSidi Abed (33 °03'11.6'N 8 *41'18.1'W)Gracilaria 	•			
Gigartina teediiGigartinaceaeGigartinalesSidi Bouzid (33 °09'-33 °16'N, 8 °30'-8 °45'W)Gracilaria corniertaGracilariaceaeGracilarialesSidi Abed (33 °03'11.6''N 8 °41'18.1'W)Gracilaria confertaGracilariaceaeGracilarialesSidi Abed (33 °03'11.6''N 8 °41'18.1'W)Gracilaria confervoidesGracilariaceaeGracilarialesSidi Abed (33 °03'11.6''N 8 °41'18.1'W)Gracilaria confervoidesGracilariaceaeGracilarialesSidi Bouzid (33 °09'-33 °16'N, 8 °30'-8 °45'W)Gracilaria confervoidesGracilariaceaeGracilarialesSidi Bouzid (33 °09'-33 °16'N, 8 °30'-8 °45'W)Gracilaria confervoidesGracilariaceaeGracilarialesSidi Bouzid (33 °09'-33 °16'N, 8 °30'-8 °45'W)Grateloupia filicinaHalymeniaceaeHaymenialesSidi Bouzid (33 °09'-33 °16'N, 8 °30'-8 °45'W)Gymnogongrus prifithsiaePhyllophoraceaeGigartinalesHerchan (32 °52'12.8''N 8 °52'22.0''W)Gymnogongrus patensPhyllophoraceaeGigartinalesSidi Bouzid (33 °0'-33 °16'N, 8 °30'-8 °45'W)Halurus equisetifoliusWrangeliaceaeCeramialesSidi Bouzid (33 °0'-33 °16'N, 8 °30'-8 °45'W)Halurus equisetifoliusWrangeliaceaeGracilarialesSidi Bouzid (33 °0'-33 °16'N, 8 °30'-8 °45'W)Janie longifurcaCorallinaceaeGorallinalesMoulay Abdellah(53 °0'-33 °16'N, 8 °30'-8 °45'W)Laurencia pinnatifidaRhodomelaceaeCeramialesSidi Bouzid (33 °0'-33 °16'N, 8 °30'-8 °45'W)Jarie originance costataDelesseriaceaeCeramialesSidi Bouzid (33 °0'-33 °16'N, 8 °30'-8 °45'W)				
Gracilaria cervicornisGracilariaceaeGracilariaceaeGracilarialesSidi Abed (33 °03'11.6"N 8 °41'18.1"W)Gracilaria confervoidesGracilariaceaeGracilarialesHarass (33 °14'39.6"N 8 °28'27.0"W)Gracilaria confervoidesGracilariaceaeGracilarialesSidi Abed (33 °03'11.6"N 8 °41'18.1"W)Gracilaria confervoidesGracilariaceaeGracilarialesSidi Bouzid (33 °09'-33 °16'N, 8 °30'-8 °45'W)Gracilaria spGracilariaceaeGracilarialesSidi Bouzid (33 °09'-33 °16'N, 8 °30'-8 °45'W)Grateloujo filicinaHalymeniaceaeGigartinalesHerchan (32 °52'12.8"N 8 °52'22.0"W)Gymnogongrus prifithsiaePhyllophoraceaeGigartinalesHerchan (32 °52'12.8"N 8 °52'22.0"W)Gymnogongrus patensPhyllophoraceaeGigartinalesHerchan (32 °52'12.8"N 8 °52'22.0"W)Halopitys incurvusRhodomelaceaeCeramialesSidi Bouzid (33 °09'-33 °16'N, 8 °30'-8 °45'W)Halurus equisetifoliusWrangeliaceaeCeramialesSidi Bouzid (33 °09'-33 °16'N, 8 °30'-8 °45'W)Jania longifurcaCorallinaceaeGorallinalesMoulay Abdellah(33 °11'56.1"N 8 °35'22.4"W)Laurencia spRhodomelaceaeCeramialesSidi Bouzid (33 °03'-33 °16'N, 8 °30'-8 °45'W)Joramine costataDelesseriaceaeCeramialesSidi Bouzid (33 °03'-33 °16'N, 8 °30'-8 °45'W)Plocamiune sp1PlocamiaceaePlocamialesSidi Bouzid (33 °03'-33 °16'N, 8 °30'-8 °45'W)Plocamiune sp2PlocamiaceaePlocamialesSidi Bouzid (33 °03'-33 °16'N, 8 °30'-8 °45'W)Plocamiune sp1PlocamiaceaeGe		8	5	
Gracilaria conferta Gracilaria confervoidesGracilariaceae GracilariaceaeGracilarialesHarass (33°14'39.6"N 8°28'27.0"W)Gracilaria confervoides Gracilaria multiparita Gracilaria multiparitaGracilariaceaeGracilarialesSidi Abed (33°09'.33°16'N, 8°30'.8°45'W)Gracilaria multiparita Gracilaria multiparitaGracilariaceaeGracilarialesSidi Bouzid (33°09'.33°16'N, 8°30'.8°45'W)Gracilaria filicina MultiparitaHalymeniaceaeHalymenialesSidi Bouzid (33°09'.33°16'N, 8°30'.8°45'W)Gymnogongrus grifithsiae Oymnogongrus prorvegicusPhyllophoraceaeGigartinalesHerchan (32°52'12.8"N 8°52'22.0"W)Gymnogongrus patensPhyllophoraceaeGigartinalesSidi Bouzid (33°09'.33°16'N, 8°30'.9°45'W)Halopitys incurvusRhodomelaceaeCeramialesSidi Bouzid (33°09'.33°16'N, 8°30'.8°45'W)Halurus equisetifoliusWrangeliaceaeCeramialesSidi Bouzid (33°09'.33°16'N, 8°30'.8°45'W)Jania longifurca Laurencia pinnatifidaRhodomelaceaeCeramialesSidi Bouzid (33°09'.33°16'N, 8°30'.8°45'W)Jania longifurca Laurencia spRhodomelaceaeCeramialesSidi Bouzid (33°09'.33°16'N, 8°30'.8°45'W)Plocamiates PlocamiatesPlocamialesSidi Bouzid (33°09'.33°16'N, 8°30'.8°45'W)PlocamiatesePlocamialesSidi Bouzid (33°09'.33°16'N, 8°30'.8°45'W)Jania longifurca Laurencia spRhodomelaceaeCeramialesBrobonelaceaeCeramialesSidi Bouzid (33°09'.33°16'N, 8°30'.8°45'W)Plocamiane spRhodomelaceaePlocamialesSidi Bouzid (33°09'.33°16'N, 8	0			
Gracilaria confervoidesGracilariaceaeGracilarialesSidi Abèd (33 °03'11.6"N 8 °41'18.1"W)Gracilaria multipartitaGracilariaceaeGracilarialesSidi Bouzid (33 °09'-33 °16'N, 8 °30'-8 °45'W)Gracilaria pinatificiaHalymeniaceaeGracilarialesSidi Bouzid (33 °09'-33 °16'N, 8 °30'-8 °45'W)Grateloupia filicinaHalymeniaceaeHalymenialesSidi Bouzid (33 °09'-33 °16'N, 8 °30'-8 °45'W)Gymnogongrus griffithsiaePhyllophoraceaeGigartinalesHerchan (32 °52'12.8"N 8 °52'22.0"W)Gymnogongrus patensPhyllophoraceaeGigartinalesHerchan (32 °52'12.8"N 8 °52'22.0"W)Halpitys incurvusRhodomelaceaeCeramialesSidi Bouzid (33 °09'-33 °16'N, 8 °30'-8 °45'W)Halurus equisetifoliusWrangeliaceaeCeramialesSidi Bouzid (33 °09'-33 °16'N, 8 °30'-8 °45'W)Halurus equisetifoliusWrangeliaceaeCorallinalesMoulay Abdellah(33 °11's6.1"N 8 °35'32.4"W)Jania longifurcaCorallinaceaeCorallinalesMoulay Abdellah(33 °11's6.1"N 8 °3'-8 °45'W)Laurencia spRhodomelaceaeCeramialesSidi Bouzid (33 °09'-33 °16'N, 8 °30'-8 °45'W)Laurencia spRhodomelaceaeCeramialesSidi Bouzid (33 °09'-33 °16'N, 8 °30'-8 °45'W)Plocamia costatDelesseriaceaeCeramialesSidi Bouzid (33 °09'-33 °16'N, 8 °30'-8 °45'W)Plocamia costaDelesseriaceaePlocamialesSidi Bouzid (33 °09'-33 °16'N, 8 °30'-8 °45'W)Plocamia spRhodomelaceaeCeramialesSidi Bouzid (33 °09'-33 °16'N, 8 °30'-8 °45'W)Plocamia spPlocamiaceaePlocamiales				
Gracilaria multipartitaGracilariaceaeGracilarialesSidi Bouzid (33 °09'-33 °16'N, 8 °30'-8 °45'W)Gracilaria spGracilariaceaeGracilarialesSidi Bouzid (33 °09'-33 °16'N, 8 °30'-8 °45'W)Grateloriga filicinaHalymeniaceaeHalymenialesSidi Bouzid (33 °09'-33 °16'N, 8 °30'-8 °45'W)Gymnogongrus griffithsiaePhyllophoraceaeGigartinalesHerchan (32 °22'3'.2''N 8 °14'56.7''W)Gymnogongrus norvegicusPhyllophoraceaeGigartinalesHerchan (32 °52'12.8''N 8 °30'-8 °45'W)Halopitys incurvusRhodomelaceaeCeramialesSidi Bouzid (33 °09'-33 °16'N, 8 °30'-8 °45'W)Halopitys incurvusRhodomelaceaeCeramialesSidi Bouzid (33 °09'-33 °16'N, 8 °30'-8 °45'W)Halurus equisetifoliusWrangeliaceaeGrarilinalesSidi Bouzid (33 °09'-33 °16'N, 8 °30'-8 °45'W)Hypnea musciformisCystocloniaceaeGorallinalesSidi Bouzid (33 °09'-33 °16'N, 8 °30'-8 °45'W)Jania longifurcaCorallinaceaeCorallinalesMoulay Abdellah(33 °11'56.1''N 8 °35'32.4''W)Laurencia pinnatifidaRhodomelaceaeCeramialesSidi Bouzid (33 °09'-33 °16'N, 8 °30'-8 °45'W)Myriogramme costataDelesseriaceaeCeramialesSidi Bouzid (33 °09'-33 °16'N, 8 °30'-8 °45'W)Plocamium sp1PlocamiaceaePlocamialesSidi Bouzid (33 °09'-33 °16'N, 8 °30'-8 °45'W)Pterocladia capillaceaPterocladiaceaeGelidialesSidi Bouzid (33 °09'-33 °16'N, 8 °30'-8 °45'W)Pterocladia spPterocladiaceaeGelidialesSidi Bouzid (33 °09'-33 °16'N, 8 °30'-8 °45'W)Phocamium sp1 <t< td=""><td></td><td></td><td></td><td>Sidi Abed (33 °03'11 6"N 8 °41'18 1"W)</td></t<>				Sidi Abed (33 °03'11 6"N 8 °41'18 1"W)
Gracilaria spGracilariaceaeGracilarialesSidi Bouzid (33 °09'-33 °16'N, 8 °30'-8 °45'W)Grateloupia filicinaHalymeniaceaeHalymenialesSidi Bouzid (33 °22'37.2'N 8 °14'56.7'W)Gymnogongrus griffithsiaePhyllophoraceaeGigartinalesHerchan (32 °52'12.8'N 8 °52'22.0'W)Gymnogongrus patensPhyllophoraceaeGigartinalesHerchan (32 °52'12.8'N 8 °52'22.0'W)HalpmeniatesRhodomelaceaeCeramialesHerchan (33 °0'-33 °16'N, 8 °30'-8 °45'W)Halpitys incurvusRhodomelaceaeCeramialesSidi Bouzid (33 °0'-33 °16'N, 8 °30'-8 °45'W)Halurus equisetifoliusWrangeliaceaeCeramialesSidi Bouzid (33 °0'-33 °16'N, 8 °30'-8 °45'W)Jania longifurcaCorallinaceaeGigartinalesMoulay Abdellah(33 °16'N, 8 °30'-8 °45'W)Jania longifurcaCorallinaceaeCeramialesSidi Bouzid (33 °0'-33 °16'N, 8 °30'-8 °45'W)Laurencia pinnatifidaRhodomelaceaeCeramialesSidi Bouzid (33 °0'-33 °16'N, 8 °30'-8 °45'W)Laurencia spRhodomelaceaeCeramialesSidi Bouzid (33 °0'-33 °16'N, 8 °30'-8 °45'W)Plocamium coctineumPlocamiaceaePlocamialesSidi Bouzid (33 °0'-33 °16'N, 8 °30'-8 °45'W)Plocamium sp1PlocamiaceaePlocamialesSidi Bouzid (33 °0'-33 °16'N, 8 °30'-8 °45'W)Plocamium sp2PlocamiaceaePlocamialesSidi Bouzid (33 °0'-33 °16'N, 8 °30'-8 °45'W)Pterocladia capillaceaPterocladiaceaeGelidialesSidi Bouzid (33 °0'-33 °16'N, 8 °30'-8 °45'W)Phocamiane spRhodymeniaceaePlocamialesSidi Bouzid (33 °0'-33				
Grateloupia filicinaHalymeniaceaeHalymenialesSidi Bounaim (33 °22'37.2"N 8 °14'56.7"W)Gymnogongrus griffithsiaePhyllophoraceaeGigartinalesHerchan (32 °52'12.8"N 8 °52'22.0"W)Gymnogongrus norvegicusPhyllophoraceaeGigartinalesHerchan (32 °52'12.8"N 8 °52'22.0"W)Gymnogongrus patensPhyllophoraceaeGigartinalesHerchan (32 °52'12.8"N 8 °52'22.0"W)Halopitys incurvusRhodomelaceaeCeramialesSidi Bouzid (33 °09'-33 °16'N, 8 °30'-8 °45'W)Halurus equisetifoliusWrangeliaceaeCeramialesSidi Bouzid (33 °09'-33 °16'N, 8 °30'-8 °45'W)Jania longifurcaCorallinaceaeGigartinalesSidi Bouzid (33 °09'-33 °16'N, 8 °30'-8 °45'W)Laurencia pinnatifidaRhodomelaceaeCeramialesSidi Bouzid (33 °09'-33 °16'N, 8 °30'-8 °45'W)Laurencia spRhodomelaceaeCeramialesSidi Bouzid (33 °09'-33 °16'N, 8 °30'-8 °45'W)Myriogramme costataDelesseriaceaeCeramialesSidi Bouzid (33 °03'11.6"N 8 °41'18.1"W)Plocamium sp1PlocamiaceaePlocamialesSidi Bouzid (33 °09'-33 °16'N, 8 °30'-8 °45'W)Plocamium sp2PlocamiaceaePlocamialesSidi Bouzid (33 °09'-33 °16'N, 8 °30'-8 °45'W)Pterocladia spRhodymeniaceaeGelidialesSidi Bouzid (33 °09'-33 °16'N, 8 °30'-8 °45'W)Pterocladia spPterocladiaceaeGelidialesSidi Bouzid (33 °09'-33 °16'N, 8 °30'-8 °45'W)Plocamium sp2PlocamiaceaePlocamialesSidi Bouzid (33 °09'-33 °16'N, 8 °30'-8 °45'W)Pterocladia spRhodymeniaceaeSidi Bouzid (33 °09'-33 °16'N, 8	1			
Gymnogongrus griffithsiaePhyllophoraceaeGigartinalesHerchan (32 °52'12.8"N 8 °52'22.0"W)Gymnogongrus norvegicusPhyllophoraceaeGigartinalesSid Daoui (33 °15'42.3"N 8 °30'10.9"W)Gymnogongrus patensPhyllophoraceaeGigartinalesHerchan (32 °52'12.8"N 8 °52'22.0"W)Halopitys incurvusRhodomelaceaeCeramialesSidi Bouzid (33 °09'-33 °16'N, 8 °30'-8 °45'W)Halurus equisetifoliusWrangeliaceaeCeramialesSidi Bouzid (33 °09'-33 °16'N, 8 °30'-8 °45'W)Jania longifurcaCorallinaceaeCorallinalesMolay Abdellah(33 °11'56', N 8 °30'-8 °45'W)Jania longifurcaCorallinaceaeCeramialesSidi Bouzid (33 °09'-33 °16'N, 8 °30'-8 °45'W)Laurencia pinnatifidaRhodomelaceaeCeramialesSidi Bouzid (33 °09'-33 °16'N, 8 °30'-8 °45'W)Laurencia spRhodomelaceaeCeramialesSidi Bouzid (33 °09'-33 °16'N, 8 °30'-8 °45'W)Plocamium costataDelesseriaceaeCeramialesSidi Bouzid (33 °09'-33 °16'N, 8 °30'-8 °45'W)Plocamium sp1PlocamiaceaePlocamialesSidi Bouzid (33 °09'-33 °16'N, 8 °30'-8 °45'W)Plocamium sp2PlocamiaceaePlocamialesSidi Bouzid (33 °09'-33 °16'N, 8 °30'-8 °45'W)Pterocladia capillaceaPterocladiaceaeGelidialesSidi Bouzid (33 °09'-33 °16'N, 8 °30'-8 °45'W)Rhodymenia spPterocladiaceaeGelidialesSidi Bouzid (33 °09'-33 °16'N, 8 °30'-8 °45'W)Pterocladia spPterocladiaceaeGelidialesSidi Bouzid (33 °09'-33 °16'N, 8 °30'-8 °45'W)Scinaia furcellataScinaiaceaePlocamiales <t< td=""><td></td><td></td><td></td><td></td></t<>				
Öymnögöngrus nörvegicusPhyllöphoraceaeGigartinalesSid Daoui (33 °15'42.3"N 8 °30'10.9"Ŵ)Gymnögöngrus patensPhyllöphoraceaeGigartinalesHerchan (32 °52'12.8"N 8 °30'10.9"Ŵ)Halopitys incurvusRhodomelaceaeCeramialesSidi Bouzid (33 °09'-33 °16'N, 8 °30'.8 °45'W)Halurus equisetifoliusWrangeliaceaeCeramialesSidi Bouzid (33 °09'-33 °16'N, 8 °30'.8 °45'W)Jania longifurcaCorallinaceaeGigartinalesSidi Bouzid (33 °09'-33 °16'N, 8 °30'.8 °45'W)Jania longifurcaCorallinaceaeCorallinalesMoulay Abdellah(33 °11'56.1"N 8 °35'32.4"W)Laurencia pinnatifidaRhodomelaceaeCeramialesSidi Bouzid (33 °09'-33 °16'N, 8 °30'.8 °45'W)Laurencia pinnatifidaDelesseriaceaeCeramialesSidi Bouzid (33 °09'.33 °16'N, 8 °30'.8 °45'W)Plocamium coccineumPlocamiaceaePlocamialesSidi Bouzid (33 °09'.33 °16'N, 8 °30'.8 °45'W)Plocamium sp1PlocamiaceaePlocamialesSidi Bouzid (33 °09'.33 °16'N, 8 °30'.8 °45'W)Plocamium sp2PlocamiaceaePlocamialesSidi Bouzid (33 °09'.33 °16'N, 8 °30'.8 °45'W)Pterocladia capillaceaPterocladiaceaeGelidialesSidi Bouzid (33 °09'.33 °16'N, 8 °30'.8 °45'W)Rhodymenia spRhodymeniaceaeSidi Bouzid (33 °09'.33 °16'N, 8 °30'.8 °45'W)Pterocladia capillaceaPterocladiaceaeGelidialesSidi Bouzid (33 °09'.33 °16'N, 8 °30'.8 °45'W)Pterocladia spRhodymeniaceaeSidi Bouzid (33 °09'.33 °16'N, 8 °30'.8 °45'W)Sphaerococcus coronopifoliusSphaerococcaeeSphaerococcalesSidi		5	2	
Gymnogongrus patensPhyllophoraceaeGigartinalesHerchan (32 °52'12.8"N 8 °52'22.0"W)Halopitys incurvusRhodomelaceaeCeramialesSidi Bouzid (33 °09'-33 °16'N, 8 °30'-8 °45'W)Halurus equisetifoliusWrangeliaceaeCeramialesSidi Bouzid (33 °09'-33 °16'N, 8 °30'-8 °45'W)Jania longifurcaCorallinaceaeGigartinalesSidi Bouzid (33 °09'-33 °16'N, 8 °30'-8 °45'W)Laurencia pinnatifidaRhodomelaceaeCeramialesSidi Bouzid (33 °09'-33 °16'N, 8 °30'-8 °45'W)Laurencia spRhodomelaceaeCeramialesSidi Bouzid (33 °09'-33 °16'N, 8 °30'-8 °45'W)Laurencia spRhodomelaceaeCeramialesSidi Bouzid (33 °09'-33 °16'N, 8 °30'-8 °45'W)Plocamium coccineumPlocamiaceaePlocamialesSidi Bouzid (33 °09'-33 °16'N, 8 °30'-8 °45'W)Plocamium sp1PlocamiaceaePlocamialesSidi Bouzid (33 °09'-33 °16'N, 8 °30'-8 °45'W)Plocamium sp2PlocamiaceaeGelidialesSidi Bouzid (33 °09'-33 °16'N, 8 °30'-8 °45'W)Pterocladia capillaceaPterocladiaceaeGelidialesSidi Bouzid (33 °09'-33 °16'N, 8 °30'-8 °45'W)Scinaia furcellataScinaiaceaePterocladiaceaeSidi Bouzid (33 °09'-33 °16'N, 8 °30'-8 °45'W)Sphaerococcus coronopifoliusSphaerococcaeeSphaerococcaeeSidi Bouzid (33 °09'-33 °16'N, 8 °30'-8 °45'W)Sphaerococcus spSphaerococcaeeSphaerococcaeeSidi Bouzid (33 °09'-33 °16'N, 8 °30'-8 °45'W)Scinaia furcellataScinaiceaeNemonialesSidi Bouzid (33 °09'-33 °16'N, 8 °30'-8 °45'W)Sphaerococcus coronopifoliusSphaeroco				
Halopitys incurvusRhodomelaceaeCeramialesSidi Bouzid (33 °09'-33 °16'N, 8 °30'-8 °45'W)Halurus equisetifoliusWrangeliaceaeCeramialesSidi Bounaim (33 °22'37.2"N 8 °14'56.7"W)Hypnea musciformisCystocloniaceaeGigartinalesSidi Bouzid (33 °09'-33 °16'N, 8 °30'-8 °45'W)Jania longifurcaCorallinaceaeCorallinalesMoulay Abdellah(33 °11'56.1"N 8 °35'32.4"W)Laurencia pinnatifidaRhodomelaceaeCeramialesSidi Bouzid (33 °09'-33 °16'N, 8 °30'-8 °45'W)Laurencia spRhodomelaceaeCeramialesSidi Bouzid (33 °09'-33 °16'N, 8 °30'-8 °45'W)Laurencia spRhodomelaceaeCeramialesSidi Bouzid (33 °09'-33 °16'N, 8 °30'-8 °45'W)Plocamium coscineumPlocamiaceaePlocamialesSidi Bouzid (33 °09'-33 °16'N, 8 °30'-8 °45'W)Plocamium sp1PlocamiaceaePlocamialesSidi Bouzid (33 °09'-33 °16'N, 8 °30'-8 °45'W)Plocamium sp2PlocamiaceaePlocamialesSidi Bouzid (33 °09'-33 °16'N, 8 °30'-8 °45'W)Pterocladia capillaceaPterocladiaceaeGelidialesSidi Bouzid (33 °09'-33 °16'N, 8 °30'-8 °45'W)Pterocladia spRhodymeniaceaeRhodymenialesSidi Bouzid (33 °09'-33 °16'N, 8 °30'-8 °45'W)Scinaia furcellataScinaiaceaeGelidialesSidi Bouzid (33 °09'-33 °16'N, 8 °30'-8 °45'W)Sphaerococcus coronopifoliusSphaerococcaeeSphaerococcalesSidi Bouzid (33 °09'-33 °16'N, 8 °30'-8 °45'W)Sphaerococcus coronopifoliusSphaerococcaeeSphaerococcalesSidi Bouzid (33 °09'-33 °16'N, 8 °30'-8 °45'W)Sphaerococcus coronopifolius <td></td> <td>5 1</td> <td>5</td> <td></td>		5 1	5	
Halurus equisetifoliusWrangeliaceaeCeramialesSidi Bounaim (33 °22'37.2"N 8 °14'56.7"W)Hypnea musciformisCystocloniaceaeGigartinalesSidi Bouzid (33 °09'.33 °16'N, 8 °30'.8 °45'W)Jania longifurcaCorallinaceaeCorallinalesMoulay Abdellah(33 °11'56.1"N 8 °35'32.4"W)Laurencia pinnatifidaRhodomelaceaeCeramialesSidi Bouzid (33 °09'.33 °16'N, 8 °30'.8 °45'W)Laurencia spRhodomelaceaeCeramialesSidi Bounaim (33 °22'37.2"N 8 °14'56.7"W)Myriogramme costataDelesseriaceaeCeramialesSidi Bouzid (33 °09'.33 °16'N, 8 °30'.8 °45'W)Plocamium coccineumPlocamiaceaePlocamialesSidi Bouzid (33 °09'.33 °16'N, 8 °30'.8 °45'W)Plocamium sp1PlocamiaceaePlocamialesSidi Bouzid (33 °09'.33 °16'N, 8 °30'.8 °45'W)Pterocladia capillaceaPterocladiaceaeGelidialesSidi Bouzid (33 °09'.33 °16'N, 8 °30'.8 °45'W)Pterocladia capillaceaPterocladiaceaeGelidialesSidi Bouzid (33 °09'.33 °16'N, 8 °30'.8 °45'W)Pterocladia capillaceaPterocladiaceaeGelidialesSidi Bouzid (33 °09'.33 °16'N, 8 °30'.8 °45'W)Pterocladia spPterocladiaceaeGelidialesSidi Bouzid (33 °09'.33 °16'N, 8 °30'.8 °45'W)Scinaia furcellataScinaiaceaeNemonialesSidi Bouzid (33 °09'.33 °16'N, 8 °30'.8 °45'W)Sphaerococcus coronopifoliusSphaerococcaeeSphaerococcalesSidi Bouzid (33 °09'.33 °16'N, 8 °30'.8 °45'W)Sphaerococcus spSphaerococcaeeSphaerococcalesSidi Bouzid (33 °09'.33 °16'N, 8 °30'.8 °45'W)Green algae (Chlorophyceae				
Hypnea musciformisCystocloniaceaeGigartinalesSidi Bouzid (33 °09'-33 °16'N, 8 °30'-8 °45'W)Jania longifurcaCorallinaceaeCorallinalesMoulay Abdellah(33 °11'56.1"N 8 °35'32.4"W)Laurencia pinnatifidaRhodomelaceaeCeramialesSidi Bouzid (33 °09'-33 °16'N, 8 °30'-8 °45'W)Laurencia pinnatifidaRhodomelaceaeCeramialesSidi Bouzid (33 °09'-33 °16'N, 8 °30'-8 °45'W)Laurencia spRhodomelaceaeCeramialesSidi Bouzid (33 °09'-33 °16'N, 8 °30'-8 °45'W)Myriogramme costataDelesseriaceaeCeramialesSidi Bouzid (33 °09'-33 °16'N, 8 °30'-8 °45'W)Plocamium coccineumPlocamiaceaePlocamialesSidi Bouzid (33 °09'-33 °16'N, 8 °30'-8 °45'W)Plocamium sp1PlocamiaceaePlocamialesSidi Bouzid (33 °09'-33 °16'N, 8 °30'-8 °45'W)Plocamium sp2PlocamiaceaePlocamialesSidi Bouzid (33 °09'-33 °16'N, 8 °30'-8 °45'W)Pterocladia capillaceaPterocladiaceaeGelidialesSidi Bouzid (33 °09'-33 °16'N, 8 °30'-8 °45'W)Pterocladia spRhodymeniaceaeRhodymenialesSidi Bouzid (33 °09'-33 °16'N, 8 °30'-8 °45'W)Scinaia furcellataScinaiaceaeRenonialesSidi Bouzid (33 °09'-33 °16'N, 8 °30'-8 °45'W)Sphaerococcus coronopifoliusSphaerococcaeeSphaerococcalesSidi Bouzid (33 °09'-33 °16'N, 8 °30'-8 °45'W)Sphaerococcus spSphaerococcaeeSphaerococcalesSidi Bouzid (33 °09'-33 °16'N, 8 °30'-8 °45'W)Sphaerococcus spSphaerococcaeeSphaerococcalesSidi Bouzid (33 °09'-33 °16'N, 8 °30'-8 °45'W)Green algae (Chlorophyceae)<				
Jania longifurcaCorallinaceaeCorallinalesMoulay Abdellah(33 °11'56.1"N 8 °35'32.4"Ŵ)Laurencia pinnatifidaRhodomelaceaeCeramialesSidi Bouzid (33 °09'-33 °16'N, 8 °30'-8 °45'W)Laurencia spRhodomelaceaeCeramialesSidi Bouzid (33 °09'-33 °16'N, 8 °30'-8 °45'W)Myriogramme costataDelesseriaceaeCeramialesSidi Bouzid (33 °09'-33 °16'N, 8 °30'-8 °45'W)Plocamium coccineumPlocamiaceaePlocamialesSidi Bouzid (33 °09'-33 °16'N, 8 °30'-8 °45'W)Plocamium sp1PlocamiaceaePlocamialesSidi Bouzid (33 °09'-33 °16'N, 8 °30'-8 °45'W)Plocamium sp2PlocamiaceaePlocamialesSidi Bouzid (33 °09'-33 °16'N, 8 °30'-8 °45'W)Pterocladia capillaceaPterocladiaceaeGelidialesSidi Bouzid (33 °09'-33 °16'N, 8 °30'-8 °45'W)Pterocladia spPterocladiaceaeGelidialesSidi Bouzid (33 °09'-33 °16'N, 8 °30'-8 °45'W)Pterocladia spPterocladiaceaeGelidialesSidi Bouzid (33 °09'-33 °16'N, 8 °30'-8 °45'W)Scinaia furcellataScinaiaceaeRhodymenialesSidi Bouzid (33 °09'-33 °16'N, 8 °30'-8 °45'W)Sphaerococcus coronopifoliusSphaerococcaceaeSphaerococcalesSidi Bouzid (33 °09'-33 °16'N, 8 °30'-8 °45'W)Sphaerococcus spSphaerococcaceaeSphaerococcalesSidi Bouzid (33 °09'-33 °16'N, 8 °30'-8 °45'W)Green algae (Chlorophyceae)TTTBryopsis balbisianaBryopsidaceaeBryopsidalesJorf (33 °08'32.0"N 8 °36'51.9"W)Cladophora ceaeCladophoraceaeCladophoralesSidi Bouzid (33 °09'-33 °16'N, 8 °				
Laurencia pinnatifidaRhodomelaceaeCeramialesSidi Bouzid (33 °09'-33 °16'N, 8 °30'-8 °45'W)Laurencia spRhodomelaceaeCeramialesSidi Bounaim (33 °22'37.2"N 8 °14'56.7"W)Myriogramme costataDelesseriaceaeCeramialesSidi Bouzid (33 °09'-33 °16'N, 8 °30'-8 °45'W)Plocamium coccineumPlocamiaceaePlocamialesSidi Bouzid (33 °09'-33 °16'N, 8 °30'-8 °45'W)Plocamium sp1PlocamiaceaePlocamialesSidi Bouzid (33 °09'-33 °16'N, 8 °30'-8 °45'W)Plocamium sp2PlocamiaceaePlocamialesSidi Bouzid (33 °09'-33 °16'N, 8 °30'-8 °45'W)Pterocladia capillaceaPterocladiaceaeGelidialesSidi Bouzid (33 °09'-33 °16'N, 8 °30'-8 °45'W)Pterocladia spPterocladiaceaeGelidialesSidi Bouzid (33 °09'-33 °16'N, 8 °30'-8 °45'W)Pterocladia spPterocladiaceaeGelidialesSidi Bouzid (33 °09'-33 °16'N, 8 °30'-8 °45'W)Scinaia furcellataScinaiaceaeRhodymenialesSidi Bouzid (33 °09'-33 °16'N, 8 °30'-8 °45'W)Sphaerococcus coronopifoliusSphaerococcaeeSphaerococcalesSidi Bouzid (33 °09'-33 °16'N, 8 °30'-8 °45'W)Sphaerococcus coronopifoliusSphaerococcaeeSphaerococcalesSidi Bouzid (33 °09'-33 °16'N, 8 °30'-8 °45'W)Sphaerococcus spSphaerococcaeeSphaerococcalesSidi Bouzid (33 °09'-33 °16'N, 8 °30'-8 °45'W)Green algae (Chlorophyceae)SphaerococcaeeSphaerococcalesSidi Bouzid (33 °09'-33 °16'N, 8 °30'-8 °45'W)Bryopsis balbisianaBryopsidaceaeBryopsidalesJorf (33 °08'32.0"N 8 °36'51.9"W)Cladophora sp <td< td=""><td>51 5</td><td></td><td></td><td></td></td<>	51 5			
Laurencia spRhodomelaceaeCeramialesSidi Bounaim (33 °22'37.2"N 8 °14'56.7"W)Myriogramme costataDelesseriaceaeCeramialesSidi Abed (33 °03'11.6"N 8 °41'18.1"W)Plocamium coccineumPlocamiaceaePlocamialesSidi Bouzid (33 °09'-33 °16'N, 8 °30'-8 °45'W)Plocamium sp1PlocamiaceaePlocamialesSidi Bouzid (33 °09'-33 °16'N, 8 °30'-8 °45'W)Plocamium sp2PlocamiaceaePlocamialesSidi Bouzid (33 °09'-33 °16'N, 8 °30'-8 °45'W)Pterocladia capillaceaPterocladiaceaeGelidialesSidi Bouzid (33 °09'-33 °16'N, 8 °30'-8 °45'W)Pterocladia spPterocladiaceaeGelidialesSidi Bouzid (33 °09'-33 °16'N, 8 °30'-8 °45'W)Rhodymenia spRhodymeniaceaeRhodymenialesSidi Bouzid (33 °09'-33 °16'N, 8 °30'-8 °45'W)Scinaia furcellataScinaiaceaeNemonialesSidi Bouzid (33 °09'-33 °16'N, 8 °30'-8 °45'W)Sphaerococcus coronopifoliusSphaerococcaceaeSphaerococcalesSidi Bouzid (33 °09'-33 °16'N, 8 °30'-8 °45'W)Sphaerococcus spSphaerococcaceaeSphaerococcalesSidi Bouzid (33 °09'-33 °16'N, 8 °30'-8 °45'W)Sphaerococcus spSphaerococcaceaeSphaerococcalesSidi Bouzid (33 °09'-33 °16'N, 8 °30'-8 °45'W)Green algae (Chlorophyceae)SphaerococcaceaeSphaerococcalesSidi Bouzid (33 °09'-33 °16'N, 8 °30'-8 °45'W)Bryopsis balbisianaBryopsidaceaeBryopsidalesJorf (33 °08'32.0"N 8 °36'51.9"W)Cladophora spCladophoraceaeCladophoralesSidi Bouzid (33 °09'-33 °16'N, 8 °30'-8 °45'W)Cladophora spCladophoraceae <td>, , ,</td> <td></td> <td></td> <td></td>	, , ,			
Myriogramme costataDelesseriaceaeCeramialesSidi Abed (33 °03'11.6"N 8 °41'18.1"W)Plocamium coccineumPlocamiaceaePlocamialesSidi Bouzid (33 °09'-33 °16'N, 8 °30'-8 °45'W)Plocamium sp1PlocamiaceaePlocamialesSidi Bouzid (33 °09'-33 °16'N, 8 °30'-8 °45'W)Plocamium sp2PlocamiaceaePlocamialesSidi Bouzid (33 °09'-33 °16'N, 8 °30'-8 °45'W)Pterocladia capillaceaPterocladiaceaeGelidialesSidi Bouzid (33 °09'-33 °16'N, 8 °30'-8 °45'W)Pterocladia spPterocladiaceaeGelidialesSidi Bouzid (33 °09'-33 °16'N, 8 °30'-8 °45'W)Rhodymenia spRhodymeniaceaeRhodymenialesSidi Bouzid (33 °09'-33 °16'N, 8 °30'-8 °45'W)Scinaia furcellataScinaiaceaeNemonialesSidi Bouzid (33 °09'-33 °16'N, 8 °30'-8 °45'W)Sphaerococcus coronopifoliusSphaerococcaceaeSphaerococcalesSidi Bouzid (33 °09'-33 °16'N, 8 °30'-8 °45'W)Sphaerococcus spSphaerococcaceaeSphaerococcalesSidi Bouzid (33 °09'-33 °16'N, 8 °30'-8 °45'W)Bryopsis balbisianaBryopsidaceaeBryopsidalesJorf (33 °08'32.0"N 8 °36'51.9"W)Cladophora spCladophoraceaeCladophoralesSidi Bouzid (33 °09'-33 °16'N, 8 °30'-8 °45'W)				
Plocamium coccineumPlocamiaceaePlocamialesSidi Bouzid (33 °09'-33 °16'N, 8 °30'-8 °45'W)Plocamium sp1PlocamiaceaePlocamialesSidi Bouzid (33 °09'-33 °16'N, 8 °30'-8 °45'W)Plocamium sp2PlocamiaceaePlocamialesSidi Bouzid (33 °09'-33 °16'N, 8 °30'-8 °45'W)Pterocladia capillaceaPterocladiaceaeGelidialesSidi Bouzid (33 °09'-33 °16'N, 8 °30'-8 °45'W)Pterocladia capillaceaPterocladiaceaeGelidialesSidi Bouzid (33 °09'-33 °16'N, 8 °30'-8 °45'W)Pterocladia spPterocladiaceaeGelidialesSidi Bouzid (33 °09'-33 °16'N, 8 °30'-8 °45'W)Rhodymenia spRhodymeniaceaeRhodymenialesSidi Bouzid (33 °09'-33 °16'N, 8 °30'-8 °45'W)Scinaia furcellataScinaiaceaeNemonialesSidi Bouzid (33 °09'-33 °16'N, 8 °30'-8 °45'W)Sphaerococcus spSphaerococcaceaeSphaerococcalesSidi Bouzid (33 °09'-33 °16'N, 8 °30'-8 °45'W)Sphaerococcus spSphaerococcaceaeSphaerococcalesSidi Bouzid (33 °09'-33 °16'N, 8 °30'-8 °45'W)Green algae (Chlorophyceae)TTTBryopsis balbisianaBryopsidaceaeBryopsidalesJorf (33 °08'32.0"N 8 °36'51.9"W)Cladophora ramossissimaCladophoraceaeCladophoralesSidi Bouzid (33 °09'-33 °16'N, 8 °30'-8 °45'W)Cladophora spCladophoraceaeCladophoralesSidi Bouzid (33 °09'-33 °16'N, 8 °30'-8 °45'W)				
Plocamium sp1PlocamiaceaePlocamialesSidi Bouzid (33 °09'-33 °16'N, 8 °30'-8 °45'W)Plocamium sp2PlocamiaceaePlocamialesSidi Bouzid (33 °09'-33 °16'N, 8 °30'-8 °45'W)Pterocladia capillaceaPterocladiaceaeGelidialesSidi Bouzid (33 °09'-33 °16'N, 8 °30'-8 °45'W)Pterocladia spPterocladiaceaeGelidialesSidi Bouzid (33 °09'-33 °16'N, 8 °30'-8 °45'W)Rhodymenia spRhodymeniaceaeRhodymenialesSidi Bouzid (33 °09'-33 °16'N, 8 °30'-8 °45'W)Scinaia furcellataScinaiaceaeNemonialesSidi Bouzid (33 °09'-33 °16'N, 8 °30'-8 °45'W)Sphaerococcus coronopifoliusSphaerococcaceaeSphaerococcalesSidi Bouzid (33 °09'-33 °16'N, 8 °30'-8 °45'W)Sphaerococcus spSphaerococcaceaeSphaerococcalesSidi Bouzid (33 °09'-33 °16'N, 8 °30'-8 °45'W)Green algae (Chlorophyceae)Fryopsis balbisianaBryopsidaceaeBryopsidalesJorf (33 °08'32.0"N 8 °36'51.9"W)Cladophora spCladophoraceaeCladophoralesSidi Bouzid (33 °09'-33 °16'N, 8 °30'-8 °45'W)	2 0			
Plocamium sp2PlocamiaceaePlocamialesSidi Bouzid (33 °09'-33 °16'N, 8 °30'-8 °45'W)Pterocladia capillaceaPterocladiaceaeGelidialesSidi Bouzid (33 °09'-33 °16'N, 8 °30'-8 °45'W)Pterocladia spPterocladiaceaeGelidialesSidi Bouzid (33 °09'-33 °16'N, 8 °30'-8 °45'W)Rhodymenia spRhodymeniaceaeRhodymenialesSidi Bouzid (33 °09'-33 °16'N, 8 °30'-8 °45'W)Scinaia furcellataScinaiaceaeNemonialesSidi Bouzid (33 °09'-33 °16'N, 8 °30'-8 °45'W)Sphaerococcus coronopifoliusSphaerococcaceaeSphaerococcalesSidi Bouzid (33 °09'-33 °16'N, 8 °30'-8 °45'W)Sphaerococcus spSphaerococcaceaeSphaerococcalesSidi Bouzid (33 °09'-33 °16'N, 8 °30'-8 °45'W)Green algae (Chlorophyceae)TTBryopsis balbisianaBryopsidaceaeBryopsidalesJorf (33 °08'32.0"N 8 °36'51.9"W)Cladophora spCladophoraceaeCladophoralesSidi Bouzid (33 °09'-33 °16'N, 8 °30'-8 °45'W)				
Pterocladia capillaceaPterocladiaceaeGelidialesSidi Bouzid (33 °09'-33 °16'N, 8 °30'-8 °45'W)Pterocladia spPterocladiaceaeGelidialesSidi Bouzid (33 °09'-33 °16'N, 8 °30'-8 °45'W)Rhodymenia spRhodymeniaceaeRhodymenialesSidi Bouzid (33 °09'-33 °16'N, 8 °30'-8 °45'W)Scinaia furcellataScinaiaceaeNemonialesSidi Bouzid (33 °09'-33 °16'N, 8 °30'-8 °45'W)Sphaerococcus coronopifoliusSphaerococcaceaeSphaerococcalesSidi Bouzid (33 °09'-33 °16'N, 8 °30'-8 °45'W)Sphaerococcus coronopifoliusSphaerococcaceaeSphaerococcalesSidi Bouzid (33 °09'-33 °16'N, 8 °30'-8 °45'W)Sphaerococcus spSphaerococcaceaeSphaerococcalesSidi Bouzid (33 °09'-33 °16'N, 8 °30'-8 °45'W)Green algae (Chlorophyceae)TTBryopsis balbisianaBryopsidaceaeBryopsidalesJorf (33 °08'32.0"N 8 °36'51.9"W)Cladophora ramossissimaCladophoraceaeCladophoralesSidi Bouzid (33 °09'-33 °16'N, 8 °30'-8 °45'W)Cladophora spCladophoraceaeCladophoralesHarass (33 °14'39.6"N 8 °28'27.0"W)				
Pterocladia spPterocladiaceaeGelidialesSidi Bouzid (33 °09'-33 °16'N, 8 °30'-8 °45'W)Rhodymenia spRhodymeniaceaeRhodymenialesSidi Abed (33 °03'11.6"N 8 °30'-8 °45'W)Scinaia furcellataScinaiaceaeNemonialesSidi Bouzid (33 °09'-33 °16'N, 8 °30'-8 °45'W)Sphaerococcus coronopifoliusSphaerococcaceaeSphaerococcalesSidi Bouzid (33 °09'-33 °16'N, 8 °30'-8 °45'W)Sphaerococcus coronopifoliusSphaerococcaceaeSphaerococcalesSidi Bouzid (33 °09'-33 °16'N, 8 °30'-8 °45'W)Sphaerococcus spSphaerococcaceaeSphaerococcalesSidi Bouzid (33 °09'-33 °16'N, 8 °30'-8 °45'W)Green algae (Chlorophyceae)TTBryopsis balbisianaBryopsidaceaeBryopsidalesJorf (33 °08'32.0"N 8 °36'51.9"W)Cladophora ramossissimaCladophoraceaeCladophoralesSidi Bouzid (33 °09'-33 °16'N, 8 °30'-8 °45'W)Cladophora spCladophoraceaeCladophoralesHarass (33 °14'39.6"N 8 °28'27.0"W)				
Rhodymenia spRhodymeniaceaeRhodymenialesSidi Abed (33°03'11.6"N 8°4'1'18.1"W)Scinaia furcellataScinaiaceaeNemonialesSidi Bouzid (33°09'-33°16'N, 8°30'-8°45'W)Sphaerococcus coronopifoliusSphaerococcaceaeSphaerococcalesSidi Bouzid (33°09'-33°16'N, 8°30'-8°45'W)Sphaerococcus spSphaerococcaceaeSphaerococcalesSidi Bouzid (33°09'-33°16'N, 8°30'-8°45'W)Green algae (Chlorophyceae)BryopsidaceaeBryopsidalesJorf (33°08'32.0"N 8°36'51.9"W)Cladophora ramossissimaCladophoraceaeCladophoralesSidi Bouzid (33°09'-33°16'N, 8°30'-8°45'W)Cladophora spCladophoraceaeCladophoralesSidi Bouzid (33°09'-33°16'N, 8°30'-8°45'W)				
Scinaia furcellataScinaiaceaeNemonialesSidi Bouzid (33 °09'-33 °16'N, 8 °30'-8 °45'W)Sphaerococcus coronopifoliusSphaerococcaceaeSphaerococcalesSidi Bouzid (33 °09'-33 °16'N, 8 °30'-8 °45'W)Sphaerococcus spSphaerococcaceaeSphaerococcalesSidi Bouzid (33 °09'-33 °16'N, 8 °30'-8 °45'W)Green algae (Chlorophyceae)Bryopsis balbisianaBryopsidaceaeBryopsidalesJorf (33 °08'32.0"N 8 °36'51.9"W)Cladophora ramossissimaCladophoraceaeCladophoralesSidi Bouzid (33 °09'-33 °16'N, 8 °30'-8 °45'W)Cladophora spCladophoraceaeCladophoralesSidi Bouzid (33 °09'-33 °16'N, 8 °30'-8 °45'W)	1			
Sphaerococcus coronopifoliusSphaerococcaceaeSphaerococcalesSidi Bouzid (33 °09'-33 °16'N, 8 °30'-8 °45'W)Sphaerococcus spSphaerococcaceaeSphaerococcalesSidi Bouzid (33 °09'-33 °16'N, 8 °30'-8 °45'W)Green algae (Chlorophyceae)BryopsidaceaeBryopsidalesJorf (33 °08'32.0"N 8 °36'51.9"W)Bryopsis balbisianaBryopsidaceaeCladophoraceaeCladophoralesSidi Bouzid (33 °09'-33 °16'N, 8 °30'-8 °45'W)Cladophora ramossissimaCladophoraceaeCladophoralesSidi Bouzid (33 °09'-33 °16'N, 8 °30'-8 °45'W)Cladophora spCladophoraceaeCladophoralesSidi Bouzid (33 °09'-33 °16'N, 8 °30'-8 °45'W)		5		
Sphaerococcus spSphaerococcaceaeSphaerococcalesSidi Bouzid (33 °09'-33 °16'N, 8 °30'-8 °45'W)Green algae (Chlorophyceae)BryopsidaceaeBryopsidalesJorf (33 °08'32.0"N 8 °36'51.9"W)Bryopsis balbisianaBryopsidaceaeCladophoraceaeCladophoralesSidi Bouzid (33 °09'-33 °16'N, 8 °30'-8 °45'W)Cladophora ramossissimaCladophoraceaeCladophoralesSidi Bouzid (33 °09'-33 °16'N, 8 °30'-8 °45'W)Cladophora spCladophoraceaeCladophoralesHarass (33 °14'39.6"N 8 °28'27.0"W)				
Green algae (Chlorophyceae)Bryopsis balbisianaBryopsidaceaeBryopsidalesCladophora ramossissimaCladophoraceaeCladophoralesCladophora spCladophoraceaeCladophoralesSidi Bouzid (33 °09'-33 °16'N, 8 °30'-8 °45'W)Harass (33 °14'39.6"N 8 °28'27.0"W)				
Bryopsis balbisianaBryopsidaceaeBryopsidalesJorf (33 °08'32.0"N 8 °36'51.9"W)Cladophora ramossissimaCladophoraceaeCladophoralesSidi Bouzid (33 °09'-33 °16'N, 8 °30'-8 °45'W)Cladophora spCladophoraceaeCladophoralesHarass (33 °14'39.6"N 8 °28'27.0"W)		Spnaerococcaceae	spnaerococcales	5101 BOUZIA (33 °09 -33 °16 N, 8 °30 -8 °45 W)
Cladophora ramossissimaCladophoraceaeCladophoralesSidi Bouzid (33 °09'-33 °16'N, 8 °30'-8 °45'W)Cladophora spCladophoraceaeCladophoralesHarass (33 °14'39.6"N 8 °28'27.0"W)		Demonstration of the second	Demonstration	
Cladophora sp Cladophoraceae Cladophorales Harass (33 °14'39.6"N 8 °28'27.0"W)				
<i>coaium aanaerens</i> Lodiaceae Bryopsidales Sidi Bouzid (33 °09'-33 °16'N. 8 °30'-8 °45'W)				
	coaium aanaerens	Codiaceae	Bryopsidales	5101 BOUZIO (33 °09 -33 °16 N, 8 °30 -8 °45 W)

Codium elongatum	Codiaceae	Bryopsidales	Sidi Bouzid (33 °09'-33 °16'N, 8 °30'-8 °45'W)
Enteromorpha intestinalis	Ulvaceae	Ulvales	Sidi Bouzid (33 °09'-33 °16'N, 8 °30'-8 °45'W)
Enteromorpha ramulosa	Ulvaceae	Ulvales	Sidi Bouzid (33 °09'-33 °16'N, 8 °30'-8 °45'W)
Enteromorpha sp	Ulvaceae	Ulvales	Sidi Bouzid (33 °09'-33 °16'N, 8 °30'-8 °45'W)
Valonia macrophysa	Valoniaceae	Cladophorales	Sidi Bouzid (33 °09'-33 °16'N, 8 °30'-8 °45'W)
Valonia utricularis	Valoniaceae	Cladophorales	Oualidia (32°46'16.9"N 9°00'01.9"W)
Ulva fasciata	Ulvaceae	Ulvales	Sidi Bounaim (33 °22'37.2"N 8 °14'56.7"W)
Ulva lactuca	Ulvaceae	Ulvales	Sidi Bouzid (33 °09'-33 °16'N, 8 °30'-8 °45'W)
Ulva rigida	Ulvaceae	Ulvales	Sidi Bouzid (33 °09'-33 °16'N, 8 °30'-8 °45'W)
Ulva sp	Ulvaceae	Ulvales	Sid Daoui (33 °15'42.3"N 8 °30'10.9"W)
Algae being identified			
Esp N. I.1	-	-	Sidi Bounaim (33 °22'37.2"N 8 °14'56.7"W)
Esp N. I.2	-	-	Sidi Bounaim (33 °22'37.2"N 8 °14'56.7"W)
Esp N. I.3	-	-	Sidi Bounaim (33 °22'37.2"N 8 °14'56.7"W)
Esp N. I.5	-	-	Sidi Bounaim (33 °22'37.2"N 8 °14'56.7"W)
Esp N. I.6	-	-	Sid Daoui (33 °15'42.3"N 8 °30'10.9"W)
Esp N. I.7	-	-	Moulay Abdellah(33 °11'56.1"N 8 °35'32.4"W)
Esp N. I.8.	-	-	Oualidia (32 °46'16.9"N 9 °00'01.9"W)
Esp N. I.9	-	-	Oualidia (32 °46'16.9"N 9 °00'01.9"W)
Esp N. I.10	-	-	Oualidia (32 °46'16.9"N 9 °00'01.9"W)

Preparation of extracts

A part of dried samples was milled into powder manually in the mortar and the obtained powder (1 g) was extracted with a solvent mixture chloroform/methanol (2/1; v/v) under continuous agitation during 1h at room temperature.

After filtration, the samples were extracted a second time with the same new solvent under ultrasound (Transonic-420) for 15 min and filtered. The two extracts were assembled and concentrated under reduced pressure (temperature \leq 45 °C) using a rotary evaporator (Büchi Rotavapor R-3000). The concentrated samples were reduced to powder by lyophilization and the obtained powders were stored in a desiccator.

Evaluation of antioxidant activity by tlc plate

The chemical assay used to evaluate the antioxidant activity was developed in the laboratory; it is inspired by the method of Takao et al. [35]. The evaluation of antioxidant activity was realized by the technique of thin layer chromatography using the free radical dpph (Sigma-Aldrich).

The powder of each extract was dissolved in methanol (Fluka) using ultrasound for 5 min. Aliquots of each sample (2, 4 and 8 μ l) were deposited on a silica gel plate (tlc Sil G25 UV 254 mm-Marcherey-Nagel, 10 x 20 cm, ep. 0.25 mm)using a micropipettes RINGCAPS (Hirschmann DIN/ISO7750). A methanol solution of dpph 6.10-4 mol/l was sprayed uniformly on the plate in shelter from the light. After development, the plates were read at the well determined time intervals. The images were made using a scanner (HP Deskjet 2050A) at the end of each period. The screening of antioxidant activity was realized by comparing two controls: ascorbic acid and (+) δ -Tocopherol (Sigma-Aldrich).

The antioxidant activity of the extracts was estimated by the fading of spots compared to controls spots.

Evaluation of the antioxidant activity by spectrophotometry

The antioxidant activity of the algae extracts which were reacted positively on tlc plate is evaluated by spectrophotometry based on the method described by Brand Williams et al. [36]. The antioxidant activity of different algae was evaluated by measuring the dpph degradation kinetics in the presence of obtained extracts at 5 mg/ml. The results were compared to the profile of dpph alone or in the presence of δ -tocopherol. A methanolic solution of dpph at 6.10-5 mol/l was prepared in advance and stored at 4 °C in the dark. The powders of crude extracts were dissolved in methanol. 0.1 ml of the extract solution was mixed with 3.9 ml of methanolic dpph. The reaction mixture was stirred vigorously with a vortex. The absorbances at 517 nm were measured at regular time intervals: 0 min, 1 min, 5 min, and every 15 min until reached a plateau. The negative control was prepared of 0.1 ml of methanol and 3.9 ml of dpph.

RESULTS

The harvested algae of the different sites on the coast of El Jadida show an important algal richness. This richness has characterized by the abundance of red algae compared to the brown and green algae. This distribution varies from site to site depending on coastal nature and in the function of human activities.

Screening of antioxidant activity on TLC plate

The preliminary screening of antioxidant activity in different algal extracts by tlc was based on the discoloration of dpph in the spots of deposits. The more deposit is discolored more antioxidant activity is important. The observed discoloration in the ascorbic acid spot and (+) δ -Tocophérol represents the reference.




Fig. 2: Chromatogram of the algae extracts and controls after 120 min of reaction with dpph 1: E. intestinalis sp1, 2: E. intestinalis sp2, 3: F. rufolanosa, 4: C. ramosissima, 5: F. spiralis sp1, 6: F. spiralis sp2, 7: G. acicularis, T1: Tocopherol, T2: Ascorbic Acid, 8: C. myriophylloides, 9: P. capillacea, 10: U. lactuca, 11: E. ramulosa, 12: G. spinulosum, 13: B. bifurcata, 14: G. multipartita sp1, 15: G. multipartita sp2, 16: G. teedii, 17: C. ericoides, 18: H. musciformis, 19: D. dichotoma, 20: C. adhaerens, 21: G. sequipedale, 22: P. coccineum, 23: S. coronopifolius, 24: Corallina sp, 25: V. utricularis, 26: C. sinuosa, 27: C. elongatum and 28: P. pavonica, A: 2 μl, B: 4 μl et C: 8 μl

The analysis of the plate (fig. 2) reveals different reactions with dpph:

-Extracts that do not show any reaction with dpph (complete absence of discoloration): *Falkenbergia rufolanosa, Sphaerococcus coronopifolius, Enteromorpha ramulosa.*

-Extracts whose reaction was rapid, discoloration was visible from the first minutes: *Gelidium sesquipedale, Cystoseira ericoides, Fucus spiralis, Dictyota dichotoma.*

-Extracts in which the reaction was slow, fading appears only belatedly: *Cystoseira myriophylloides, Plocamium coccineum, Pterocladia capillacea,* and *Esp N. I.1.*

The chromatograms also show that the reaction with dpph, when it takes place, varies depending on the concentration of the deposited extract and the discoloration was more intense from bottom to upward of the tlc plate.

The analysis of several obtained chromatograms showed in some seaweed extracts that the reaction with dpph is increasingly important depending on incubation time (table 2).

All brown algae tested react positively with dpph and seem to possess antioxidant activity. In this class, the first batch of algae (64.28 %): *Bifurcaria bifurcata, Colpomenia sinuosa, Cyctoseira ericoides, Cystoseira sp, Dictyota dichotoma, Fucus spiralis, Saccorhiza polyschides, Sargassum muticum,* and *Sargassum vulgare* induce degradation of the dpph in the first 15 min.

Table 2: TLC screening of antioxidant activity in different seaweed extracts at 15 min and 120 min of reactio	n with dpph

Seaweed species	Extraction yield (%)	Reaction with dpph according to the incubation time	
		15 min	120 min
Brown algae (Phaeophyceae)			
Bifurcaria bifurcata	0.62	+	+
Cladostephus verticillatus	0.39	NT	NT
Colpomenia sinuosa	0.75	+	+
Cystoseira myriophylloides	4.22	-	+
Cystoseira ericoides	7.00	+	+
Cystoseira sp	1.10	+	+
Dictyopteris membranacea	3.87	-	+
Dictyopteris sp	ND	NT	NT
Dictyota dichotoma	6.72	+	+
Fucus spiralis	5.47	+	+
Halopteris scoparia	0.13	-	+
Laminaria digitata	ND	-	+
Padina pavonica	9.07	-	+
Saccorhiza polyschides	3.64	+	+
Sargassum muticum	3.11	+	+
Sargassum vulgare	7.09	+	+
Red algae (Rhodophyceae)			
Asparagopsis armata	4.49	-	+
Bornetia secundiflora	6.36	-	+
Callithamnion tetricum	1.43	-	-
Callithamnion sp	1.63	-	-
Caulacanthus ustulatus	4.61	+	+
Ceramium flabelligerum	1.06	-	+
Ceramium sp1	ND	-	+
Ceramium sp2	1.50	-	-
Chondria coerulescens	1.22	-	-
Chondria dasyphylla	1.79	-	+
Corallina sp	1.38	+	+
Falkenbergia rufolanosa	ND	-	_
Gelidium crinal	ND	NT	NT
Gelidium latifolium	1.43	+	+
Geliduim pulchelum	ND	NT	NT
Gelidium sesquipedale	2.92	+	+
Gelidium spinulosum	5.16	-	+
Gelidium sp1	0.67	+	+
Gelidium sp 2	1.86	+	+
Gelidium sp 3	ND	+	+
Gigartina acicularis	0.74	+	+
Gigartina teedii	3.17	<u>.</u>	_
Gracilaria cervicornis	ND		+
Gracilaria sp	ND	_	+
Gracilaria multipartita	0.78	+	+
Gracilaria conferta	0.87	<u>.</u>	+
Gracilaria confervoides	2.21	-	-
Grateloupia filicina	1.60	-	_
Gymnogongrus griffithsiae	1.12	-	-
	1.76	-	-
Gymnogongrus norvegicus Gymnogongrus patens	6.27	-	-
	4.61	-	-
Halopitys incurvus Halurus equientifoluis		+ NT	+ NT
Halurus equisetifoluis	ND	NT	NT
Hypnea musciformis	5.31	-	-
Jania longifurca	1.35	-	-
Laurencia pinnatifida	6.16	+	+
Laurencia sp	2.27	NT	NT
Myriogramme costata	0.56	NT	NT

Plocamium coccineum	3.26	-	+	
Plocamium sp1	4.58	-	+	
Plocamium sp2	4.43	-	+	
Pterocladia capillacea	1.16	-	+	
Pterocladia sp	0.65	-	-	
Rhodymenia sp	0.21	-	+	
Scinaia furcellata	ND	+	+	
Sphaerococcus coronopifolius	ND	-	-	
Sphaerococcus sp	1.52	-	-	
Green algae (Chlorophyceae)				
Bryopsis balbisiana	1.83	-	+	
Cladophora ramossissima	7.79	+	+	
Cladophora Sp	ND	-	-	
Codium adhaerens	ND	-	-	
Codium elongatum	1.18	-	-	
Enteromorpha intestinalis	0.76	+	+	
Enteromorpha ramulosa	ND	-	-	
Enteromorpha sp	ND	-	-	
Ulva fasciata	3.51	-	-	
Ulva lactuca	ND	+	+	
Ulva rigida	1.11	-	-	
Ulva Sp	2.10	-	-	
Valonia utricularis	4.93	-	-	
Valonia macrophysa	ND	NT	NT	
Algae being identified				
Esp N. I.1	0.43	-	+	
Esp N. I.2	2.15	-	+	
Esp N. I.3	ND	-	-	
Esp N. I.5	ND	NT	NT	
Esp N. I.6	2.82	NT	NT	
Esp N. 1.7	4.34	NT	NT	
Esp N. I.8.	ND	NT	NT	
Esp N. I.9	ND	NT	NT	
Esp N. I.10	1.49	NT	NT	

ND: not determined, NT: not tested, (-): No degradation of dpph in the spot of deposited extract, (+): Degradation of dpph in the spot of deposited extract

The second batch of algae (35.72 %) composed of *Dictyopteris membranacea, Halopteris scoparia, Laminaria digitata,* and *Padina pavonica* shows a slower reaction with the radical dpph, the spots are visible after an hour of incubation.

For the Rhodophyceae, of the 42 tested extracts, only 25 showed a positive reaction with dpph. 12 extracts (28.57 %) were reacted during the first 15 min, which is the case of *Caulacanthus ustulatus, Corallina sp, Gelidium latifolium, Gelidium sesquipedale, Gelidium sp1, Gelidium sp2, Gelidium sp3, Gigartina acicularis, Gracilaria multipartita, Halopitys incurvus, Laurencia pinnatifida, and Scinia furcellata.*

The algae Asparagopsis armata, Bornetia secundiflora, Ceramium flabelligerum, Ceramium sp1, Gelidium spinulosum, Gracilaria cervicornis, Gracilaria conferta, Gracilaria sp, Pterocladia capillacea, Plocamium coccineum, Plocamium sp1, Plocamium sp2, and Rhodymenia sp, were induced belatedly the discoloration of the dpph radical. For other algae tested, no reaction with dpph was detected after 120 min of incubation.

Moreover, a strong dpph discoloration was observed in the first 15 min in the presence of *Halopitys incurvus* extract, it was strongly accentuated after 120 min.

Of the 13 tested Chlorophyceae, the result shows the presence of the antioxidant activity in *Bryopsis balbisiana, Cladophora ramossissima, Enteromorpha intestinalis,* and *Ulva lactuca.*

For *Bryopsis balbisiana*, the degradation of dpph was observed beyond the first 15 min. The species of *Cladophora sp, Codium adhaerens, Codium elongatum, Enteromorpha ramulosa, Enteromorpha sp, Ulva fasciata, Ulva rigida, Ulva sp, and Valonia utricularis* show no activity with dpph.

Evaluation of the antioxidant activity by spectrophotometry

The antioxidant activity was also evaluated by spectrophotometer in the extracts of Rhodophyceae, Chlorophyceae, and Phaeophyceae. This second work step is performed on the only extracts which have reacted positively with dpph by tlc technique. The dpph degradation kinetics in the presence of extracts from different species of Phaeophyceae is represented in fig. 3. At 120 min of incubation, all the tested algal extracts cause degradation of the free radical dpph. The percentage of remaining dpph in the medium varies depending on the tested extract. It is particularly greatly reduced in the presence of the *Fucus spiralis* extract (17.02 %) and *Cystoseira ericoides* extract (12.16 %).

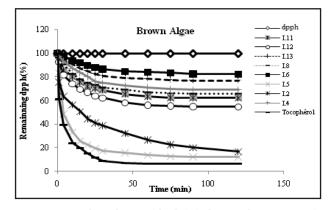


Fig. 3: Kinetic degradation of dpph (%) alone, in the presence of Brown algae extracts or of tocopherol according to the time (min) 1.11: Sargassum muticum, I.12: Cystoseira sp, I.13: Dictyopteris membranacea, I.8: Padina pavonica, I.6: Dictyota dichotoma, I.5: Cyctoseira ericoides, I.2: Fucus spiralis sp1 and I.4: Bifurcaria bifurcata

In addition, in the presence of *Cystoseira ericoides* extract, more than 50% of dpph was degraded in the first 5 min.

For the other tested algae: *Bifurcaria bifurcata, Cystoseira sp, Dictyopteris membranacea, Dictyota dichotoma Padina pavonica* and

Sargassum muticum the dpph degradation is not negligible, the percentage of remaining dpph in the reaction medium at 120 min varies from 82.43 % (*Dictyota dichotoma*) to 54.87% (*Cystoseira sp*).

The tested Rhodophyceae also cause degradation of the dpph (fig. 4). The results show a modest degradation in the presence of the *Corallina sp, Gigartina (Gigartina acicularis, Gigartina teedii), Gelidium (Gelidium latifolium, Gelidium sp1, Gelidium sp 2),* and *Pterocladia capillacea* extracts. In fact, at 120 min of incubation, the percentage of remaining dpph in the medium varies from 69.53 % to 95.66 %. However, in the presence of *Gracilaria multipartita* or *Halopitys incurvus* extracts, dpph is highly degraded. For *Gracilaria multipartita*, nearly 62.78 % dpph is degraded at 120 min.

In the presence of *Halopitys incurvus* extract, the degradation of dpph is very important and very rapid; nearly 80% of dpph was degraded in the first 5 min of incubation. At 30 min, the remaining dpph in the reaction medium does not exceed 6.65 %.

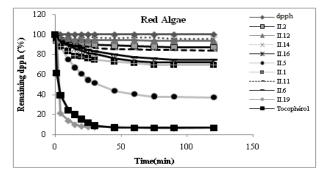


Fig. 4: Kinetic degradation of dpph (%) alone, in the presence of Red algae extracts or of tocopherol according to the time (min) II.2: Pterocladia capillacea, II.12: Gelidium sp1, II.14: Gelidium latifolium, II.16: Gelidium sp 2, II.5: Gracilaria multipartita sp2, II.1: Gigartina acicularis, II.11: Corallina sp, II.6: Gigartina teedii and II.19: Halopitys incurvus

For Chlorophyceae, the crude tested extracts revealed a moderate antioxidant activity. The results in fig. 5 show a low degradation of dpph (5 to 20 %) in the presence of an algal extract of *Codium adherens* (9.94 %), *Valonia utricularis* (14.01 %), *Ulva lactuca* (17.39 %), and *Codium elongatum* (22.38 %).

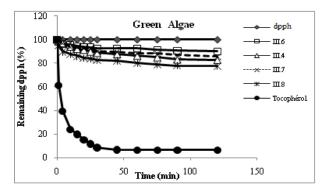


Fig. 5: Kinetic degradation of dpph (%) alone, in the presence of green algae extracts or of tocopherol according to the time (min) III.6: Codium adherens, III.4: Ulva lactuca, III.7: Valonia utricularis et III.8: Codium elongatum

DISCUSSION

The Moroccan coast is rich in marine flora, nowadays, 612 species have been recorded: 102 Chlorophyceae, 131 Phaeophyceae, and 379 Rodophyceae [37].

The Moroccan Atlantic coast is particularly rich in algal biodiversity with a considerable species resource of economic importance. For this, Morocco is among the world's largest producers of agar or carrageenan [38] and the major part of algae used in this processing industry comes from the region of El Jadida [39]. This demand goes globally on increasing due to the development of new biotechnological applications.

The results of our sampling show that the coast of the region of El Jadida presents a significant algal biodiversity. This algal richness is dominated by red algae. These results are consistent with previous work realized by Hanif *et al.* [40] in this region.

Along the coast, the spatial distribution varies considerably between sites, sometimes because of pollution from inland waters of various types (industrial or domestic wastewaters, leachate of agricultural land).

Several methods were used to test the antioxidant activity in the macroalgae [4, 12, 41-43]. In this work, we have developed a method based on the works of Takao *et al.* [35] and Brand Williams *et al.* [36] who used the dpph assay.

dpph is a stable free radical widely used as a means to estimate the radical scavenging activity of natural antioxidant substances in algae [17, 44] or in the algal products [11, 25-26] by reason of its stability, the simplicity of the method and of the reproducibility of results.

The results obtained during the screening of antioxidant activity by tlc plate in the tested algae show that all tested Phaeophyceae possess antioxidant activity. These results are consistent with those reported for various brown algae harvested on different sites and using the free radical dpph: three species of *Sargassum* [12], *Colpomenia sinuosa* [7], *Cystoseira sp, Dictyota dichotoma, Saccorhiza polyschides* [17], *Colpomenia sinuosa, Dictyota sp* [45], *Bifurcaria bifurcata, Dictyopteris membranacea, Dictyota dichotoma, Fucus spiralis, Laminaria digitata, Sargassum muticum, Sargassum vulgare* [44] *Sargassum vulgare* [11], *Fucus spiralis, Laminaria digitata and Sargassum muticum* [22].

Of the 42 tested species of Rhodophyceae, nearly two thirds (58.5%) reacted positively against dpph during this first screening by tlc. Several studies describe the presence of antioxidant activity in red algae. For *Chondria Coerulescens, Chondria dasyphylla, Gracilaria confervoides, Grateloupia filicina, Hypnea musciformis, Plocamium coccineum, Plocamium sp1, Pterocladia capillacea* and *Sphaerococcus coronopifolius,* our findings are entirely consistent with those of Martins *et al.* [45], Meenakshi *et al.* [46] and Bouhlal *et al.* [34].

For the Green algae tested (13 species), only *Bryopsis balbisiana*, *Cladophora ramossissima*, *Enteromorpha intestinalis* and *Ulva lactuca* have shown a presence of antioxidant activity, in the three last species, the reaction is early with dpph and is more accentuated at 120 min. For *Enteromorpha ramulosa* and *Ulva fasciata* no activity was show. A similar result was mentioned in other works [45, 46, 53]. However, for *Ulva lactuca*, an important activity is observed in the first 15 min as opposed to the results of Martins *et al.* [46] who reported a low activity against the dpph.

The antioxidant activity of the harvested algae is also evaluated by spectrophotometry using the dpph radical, only the algal extracts have shown activity by tlc technique are evaluated in order to confirm or refute the results of the previous screening.

Three extracts show a strong antioxidant activity: *Cystoseira myriophylloides, Fucus spiralis* and *Cyctoseira ericoides.* Therefore, the percentage of remaining dpph in the medium after 120 min of incubation is respectively 35.07, 17.02 and 12.16%. A high activity was also highlighted in the species of *Fucus spiralis* by Farvin and Jacobsen [22].

Ruberto *et al.* [47] showed strong activity in 8 species of Mediterranean *Cystoseira* other than *Cyctoseira ericoides* and *Cystoseira myriophylloides*. In our study *Cystoseira ericoides* has proven the most active brown seaweed; the results show degradation of more than 60% of dpph in the medium as soon as the first 10 min.

In the species of Rhodophyceae, the results show a modest antioxidant activity in most of the tested extracts except that of *Gracilaria multipartita* and *Halopitys incurvus*. In *Gracilaria* nearly two-thirds of dpph present in the reaction medium are degraded after 120 min of incubation. Heo *et al.* [41] and Martins *et al.* [45], showed the presence of antioxidant activity in extracts of *Gracilaria* collected from the Brazilian coasts and the Icelandic coasts.

The *Halopitys incurvus* extract shows a strong antioxidant activity. A strong degradation of the dpph was observed in the first minutes. The dpph degradation kinetic in the presence of the extract is very comparable to that in the presence of tocopherol. This result is in opposition to those of Bouhlal *et al.* [34], who emphasized no activity in the methanol extract of this species.

The analyzed extracts of Chlorophyceae species showed a modest antioxidant activity. Martins *et al.* [45] also report a low activity of the *Ulva lactuca* extract and *Codium* extract against the dpph. This low activity in the extract of *Ulva lactuca* was also obtained by Meenakshi *et al.* [46] and Farvin and Jacobsen [22].

By these methodological approaches, we have been able to highlight the presence of the antioxidant activity in 45 algae extracts from a screening of 86 species of algae harvested from El Jadida Coast. Some of these algae have been studied and their antioxidant activity has been proven; *Fucus spiralis* [21-22, 48-51], *Cystoseira ericoides* [17, 21, 50], *Colpomenia sinuosa* [7, 16, 19], *Padina pavonia* [21], *Dictyota dichotoma* [16-18, 22], *Bifurcaria bifurcata* [12, 16], *Halopitys incurvus* [52], *Gelidium sesquipedale* [51], *Sargassum vulgare* [11, 14-15, 21, 52], *Asparagopsis armata* and *Saccorhiza polyschides* [21]. These studies confirm the results of our work on these algal species.

In this work, the obtained results for the various tested extracts were compared to tocopherol, a reference antioxidant molecule. These results remain interesting because it must be emphasized that the tocopherol is a known pure antioxidant molecule, while our samples are crude extracts (a mixture of several molecules). Moreover, it can be suggested that the fractionation operations and purification of these extracts could give results where the antioxidant activity would be more promising.

CONCLUSION

To our knowledge, this study is the largest screening of the antioxidant activity of macroalgae in the Moroccan Atlantic coast (region of El Jadida) at the present time.

In addition to the algal richness biodiversity represented by the three groups Phaeophyceae, Rhodophyceae, and Chlorophyceae, our study highlights a strong activity in *Cyctoseira ericoides*, Cystoseira *myriophylloides, Fucus spiralis* (Phaeophyceae) and in *Gracilaria multipartita* and *Halopitys incurvus* (Rhodophyceae). Moreover, the strong activity found in the extract of *Cystoseira ericoides*, and that of *Halopitys incurvus* is obtained for the first time on species living in the Moroccan coasts. Additionally, the methodological approach used in this study is reliable and can be used for screening the antioxidant activity on a wide range of plant extracts from the marine or terrestrial natural source.

Our results show the importance of marine algae as a potential source of active compounds, principally, antioxidant substances. These can have a major importance in the development of new drugs.

ACKNOWLEDGMENT

We are immensely grateful to Mr Mifdal Mohamed for his linguistic support.

AUTHORS CONTRIBUTIONS

The authors declare that they contributed to this article according to the information mentioned below:

- F. CHIBI (PhD student): Realization of the experiments: sampling, extractions and tests, contribute to the manuscript preparation.

- H. RCHID (professor): Sampling, extractions and tests, correction and final shaping

- W. ARSALANE (professor): Identification of seaweed

- R. NMILA (professor, PhD supervisor): Sampling, extractions and tests and in assisting the manuscript preparation.

CONFLICT OF INTERESTS

The authors declare that they have no conflicts of interest

REFERENCES

- 1. Liu L, Heinrich M, Myers S, Dworjanyn SA. Towards a better understanding of medicinal uses of the brown seaweed *Sargassum* in Traditional Chinese Medicine: a phytochemical and pharmacological review. J Ethnopharm 2012;14:591-619.
- El Gamal AA. Biological importance of marine algae. Saudi Pharm J 2010;18:1-25.
- 3. Stengel DB, Connan S, Popper ZA. Algal chemodiversity and bioactivity: Sources of natural variability and implications for commercial application. Biotechnol Ad 2011;29:483–501.
- Kuda T, Tsunekawa M, Goto H, Araki Y. Antioxidant properties of four edible algae harvested in the Noto Peninsula, Japan. J Food Compos Anal 2005;18:625–33.
- 5. Shalaby EA. Algae as promising organisms for environment and health. Plant Signaling Behav 2011;6:1338-50.
- Zandi K, Fouladvand M, Pakdel P, Sartavi K. Evaluation of *in vitro* antiviral activity of a brown alga (*Cystoseira myrica*) from the persian gulf against herpes simplex virus type 1. Afr J Biotechnol 2007;6:2511-4.
- 7. Lekameera R, Vijayabaskar P, Somasundaram ST. Evaluating antioxidant property of brown alga *Colpomenia sinuosa* (DERB. ET SOL). Afr J Food Sci 2008;2:126-30.
- Taskin E, Caki Z, Ozturk M, Taskin E. Assessment of *in vitro* antitumoral and antimicrobial activities of marine algae harvested from the eastern mediterranean sea. Afr J Biotechnol 2010;9:4272-7.
- Ashwini S, Suresh babut V, Sarith A, Manjula S. Seaweed extracts exhibit anticancer activity against HeLa cell lines. Int J Curr Pharm Res 2017;9:114-7.
- Jayasree P, Thiruchelvi R, Balashanmugam P. Evaluation of antibacterial, antioxidant, and anticancer potentials from marine red algae *Gracilaria corticata*. Asian J Pharm Clin Res 2018;1:347-50.
- Dore CMPG, Faustino Alvesa MGC, Pofírio Will LSE, Costa TG, Sabry DA, de Souza Rego LAR, *et al.* A sulfated polysaccharide, fucans, isolated from brown algae *Sargassum vulgare* with anticoagulant, antithrombotic, antioxidant and antiinflammatory effects. Carbohydr Polym 2013;91:467-75.
- Matsukawa R, Dubinsky Z, Kishimoto E, Masaki K, Masuda Y, Takeuchi T, *et al.* A comparison of screening methods for antioxidant activity in seaweeds. J Appl Phycol 1997;9:29-35.
- Connan S, Deslandes E, Ar Gall E. Influence of day-night and tidal cycles on phenol content and antioxidant capacity in three temperate intertidal brown seaweeds. J Experimental Mar Biol Ecol 2007;349:359-69.
- Nahas R, Abatis D, Anagnostopoulou MA, Kefalas P, Vagias C, Roussis V. Radical-scavenging activity of aegean sea marine algae. Food Chem 2007;102:577-81.
- 15. Abd El Mageid MM, Salama NA, Saleh MAM, Abo Taleb HM. Antioxidant and antimicrobial characteristics of red and brown algae extracts. 4th Conference on Recent Technologies in Agriculture; 2009. p. 818-28.
- 16. Demirel Z, Yilmaz Koz FF, Karabay Yavasoglu UN, Ozdemir G, Sukatar A. Antimicrobial and antioxidant activity of brown algae from the Aegean Sea. J Serb Chem Soc 2009;74:619-28.
- Zubia M, Fabre MS, Kerjean V, Le Lann K, Stiger Pouvreau V, Fauchon M, *et al.* Antioxidant and antitumoural activities of some phaeophyta from brittany coasts. Food Chem 2009;116:693-701.
- Ayyad SEN, Makki MS, Al-kayal NS, Basaif SA, El-Foty KO, Asiri AM, et al. Cytotoxic and protective DNA damage of three new diterpenoids from the brown alga *Dictoyota dichotoma*. Eur J Med Chem 2011;46:175-82.
- Kelman D, Kromkowski Posner E, McDermid KJ, Tabandera NK, Wright PR, Wright AD. Antioxidant activity of hawaiian marine algae. Mar Drugs 2012;10:403-16.
- Vijayabaskar P, Shiyamala V. Antioxidant properties of seaweed polyphenol from Turbinaria ornate (Turner) J. Agardh, 1848. Asian Pacific J Tropical Biomed 2012;S:90-8.

- 21. Andrade PB, Barbosa M, Matos RP, Lopes G, Vinholes J, Mouga T, *et al.* Valuable compounds in macroalgae extracts. Food Chem 2013;138:1819-28.
- Farvin KHS, Jacobsen C. Phenolic compounds and antioxidant activities of selected species of seaweeds from danish coast. Food Chem 2013;138:1670-81.
- 23. Yuan YV, Bone DE, Carrington ME. Antioxidant activity of dulse, *Palmaria palmata*, extract evaluated *in vitro*. Food Chem 2005;91:485-94.
- 24. Plaza M, Cifuentes A, Ibanez E. In the search of new functional food ingredients from algae. Trends Food Sci Tech 2008;19:31-9.
- Ananthi S, Raghavendran HRB, Sunil AG, Gayathri V, Ramakrishnan G, Vasanthi HR. In vitro antioxidant and in vivo anti-inflammatory potential of crude polysaccharide from Turbinaria ornata (brown alga). Food Chem Toxicol 2010;48:187-92.
- 26. Vijayabaskar P, Vaseela N, Thirumaran G. Potential antibacterial and antioxidant properties of a sulfated polysaccharide from the brown marine algae *Sargassum swartzii*. Chin J Nat Med 2012;10:0421–8.
- 27. Etahiri S, Bultel Ponce V, Caux C, Guyot M. New bromoditerpenes from the red alga *Sphaerococcus coronopifolius*. J Nat Prod 2001;64:1024-7.
- 28. Chiheb I, Riadi H, Martinez Lopez J, Dominguez Seglar JF, Gomez Vidal JA, Bouziane H, *et al.* Screening of antibacterial activity in marine green and brown macroalgae from the coast of morocco. Afr J Biotechnol 2009;8:1258-62.
- Younes F, Etahiri S, Assobhei O. Activité antimicrobienne des algues marines de la lagune d'Oualidia (Maroc): criblage et optimisation de la periode de la récolte. J Appl Biosci 2009;24:1543-52.
- Bouhlal R, Riadi H, Bourgougnon N. Antiviral activity of the extracts of rhodophyceae from. Morocco Afr J Biotech 2010;9:7968-75.
- 31. Farid Y, Chennaoui M, Assobhei O, Etahiri S. Evaluation de l'effet du lieu de recolte des algues marines des cotes atlantiques marocaines sur L'activite antibacterienne et antiinflammatoire. Microbiol Ind San Environn 2012;6:54-66.
- Oumaskour K, Boujaber N, Etahiri S, Assobhei O. Screening of antibacterial and antifungal activities in green and brown algae from the coast of Sidi Bouzid (El Jadida, Morocco). Afr J Biotech 2012;11:16831-7.
- Valls R, Piovetti L, Praud A. The use of diterpenoids as chemotaxonomic markers in the genus *Cystoseira*. Hydrobiologia 1993;26:549-56.
- Bouhlal R, Riadi H, Bourgougnon N. Antioxidant activity of rhodophyceae extracts from atlantic and mediterranean coasts of morocco. Afr J Plant Sci 2013;7:110-7.
- 35. Takao T, Kitatami F, Watanabe N, Yagi A, Sakata K. A simple screening method for antioxidants and isolation of several antioxidants produced by marine bacteria from fish and shell fish. Biosci Biotechnol Biochem 1994;58:1780-3.
- Brand Williams W, Cuvelier E, Berset C. Use of free radical method to evaluate antioxidant activity. Lebensm Wiss Technol 1995;28:25-30.
- Benhissoune S. Contribution à letude de la flore des macroalgues marines du Maroc (mediterranee et atlantique). PhD Thesis, Mohammed V University; 2002.

- Givernand T, Sqali N, Barbaroux O, Orbi A, Semmaoui Y, Rezzoum NE, et al. Mapping and biomass estimation for a harvested population of *Gelidium sesquipedale* (Rhodophyta, Gelidiales) along the Atlantic coast of Morocco. Phycologia 2005;44:66-71.
- Hanif N, Chair M, Idrissi MC, Naoki T. Contribution to the algal biodiversity study in the moroccan atlantic coast. Int J Innov Res Sci Eng Tech 2014;3:12507-24.
- Hanif N, Chair M, Idrissi MC, Naoki T. L'exploitation des algues rouges *Gelidium* dans la région d'El Jadida: aspects socioéconomiques et perspectives. Afr Sci 2014;10:103-26.
- 41. Heo SJ, Cha SH, Lee KW, Jeon YJ. Antioxidant activities of red algae from jeju island. Algae 2006;21:149-56.
- 42. Ragubeer N, Beukes DR, Limson JL. Critical assessment of voltammetry for rapid screening of antioxidants in marine algae. Food Chem 2010;121:227–32.
- 43. Tierney MS, Smyth TJ, Rai DK, Soler Vil A, Croft AK, Brunton N. Enrichment of polyphenol contents and antioxidant activities of Irish brown macroalgae using food-friendly techniques based on polarity and molecular size. Food Chem 2013;139:753-61.
- Balboa EM, Conde E, Moure A, Falque E, Dominguez H. *In vitro* antioxidant properties of crude extracts and compounds from brown algae. Food Chem 2013;138:1764–85.
- Martins CDL, Ramlov F, Carneiro NPN, Gestinari LM, Santos BFD, Bento LM, *et al.* Antioxidant properties and total phenolic contents of some tropical seaweeds of the Brazilian coast. J Appl Phycol 2012;25:1179–87.
- 46. Meenakshi S, Umayaparvathi S, Arumugam M, Balasubramanian T. *In vitro* antioxidant properties and FTIR analysis of two seaweeds of gulf of mannar. Asian Pacific J Tropical Biomed 2011;1:S66–S70.
- Ruberto G, Baratta MT, Biondi DM, Amico V. Antioxidant activity of extracts of the marine algal genus *Cystoseira* in a micellar model system. J Appl Phycol 2001;13:403–7.
- Cerantola S, Florian B, Erwan AG, Deslandes E. Co-occurrence and antioxidant activities of fucol and fucophlorethol classes of polymeric phenols in *Fucus spiralis*. Bot Mar 2006;49:347–51.
- Pinteus S, Azevedo S, Alves C, Mouga T, Cruz A, Afonso C, *et al.* High antioxidant potential of *Fucus spiralis* extracts collected from peniche coast (Portugal). New Biotechnol 2009;25:S296.
- Ferreres F, Lopes G, Gil-Izquierdo A, Andrade PB, Sousa C, Mouga T, *et al.* Phlorotannin extracts from fucales characterized by HPLC-DAD-ESI-MS: approaches to hyaluronidase inhibitory capacity and antioxidant properties. Mar Drugs 2012;10:2766-81.
- 51. Grozdanic N, Stanojkovic TP, Kljajic Z, Etahiri S, Assobhei O, Konic Ristic A, *et al. In vitro* evaluation of antioxidant and antitumoral activities of marine algae *Gelidium Sesquipedale* and *Fucus Spiralis.* Eur J Cancer 2012;48:S26.
- 52. Plaza M, Amigo Benavent M, del Castillo MD, Ibanez E, Herrero M. Facts about the formation of new antioxidants in natural samples after subcritical water extraction. Food Res Int 2010;43:2341–8.
- 53. Satyalakshmi S. Determination of biological activities of three marine algae collected from visakhapatnam coast. Asian J Pharm Clin Res 2017;10:274-9.